

OGLETHORPE COUNTY BOARD OF EDUCATION LEXINGTON, GEORGIA

ANNUAL FINANCIAL REPORT FOR THE FISCAL YEAR ENDED JUNE 30, 2019 (Including Independent Auditor's Reports)



OGLETHORPE COUNTY BOARD OF EDUCATION

- TABLE OF CONTENTS -

		<u>Page</u>
	SECTION I	
	FINANCIAL	
INDEPE	NDENT AUDITOR'S REPORT	
EXHIBIT	S	
	BASIC FINANCIAL STATEMENTS	
	GOVERNMENT-WIDE FINANCIAL STATEMENTS	
Α	STATEMENT OF NET POSITION	1
В	STATEMENT OF ACTIVITIES	2
	FUND FINANCIAL STATEMENTS	
С	BALANCE SHEET	
D	GOVERNMENTAL FUNDS RECONCILIATION OF THE GOVERNMENTAL FUNDS BALANCE SHEET	4
D	TO THE STATEMENT OF NET POSITION	5
Ε	STATEMENT OF REVENUES, EXPENDITURES AND CHANGES	
	IN FUND BALANCES GOVERNMENTAL FUNDS	6
F	RECONCILIATION OF THE GOVERNMENTAL FUNDS STATEMENT	O
	OF REVENUES, EXPENDITURES AND CHANGES IN FUND	
G	BALANCES TO THE STATEMENT OF ACTIVITIES STATEMENT OF FIDUCIARY NET POSITION	7
G	FIDUCIARY FUNDS	8
Н	NOTES TO THE BASIC FINANCIAL STATEMENTS	10
SCHEDU	JLES	
	REQUIRED SUPPLEMENTARY INFORMATION	
1	SCHEDULE OF PROPORTIONATE SHARE OF THE NET PENSION LIABILITY	
	TEACHERS RETIREMENT SYSTEM OF GEORGIA	37
2	SCHEDULE OF PROPORTIONATE SHARE OF THE NET PENSION LIABILITY EMPLOYEES' RETIREMENT SYSTEM OF GEORGIA	38
3	SCHEDULE OF PROPORTIONATE SHARE OF THE NET PENSION LIABILITY	30
	PUBLIC SCHOOL EMPLOYEES RETIREMENT SYSTEM OF GEORGIA	39
4	SCHEDULE OF PROPORTIONATE SHARE OF THE NET OPEB LIABILITY	40
5	SCHOOL OPEB FUND SCHEDULE OF CONTRIBUTIONS – TEACHERS RETIREMENT SYSTEM OF GEORGIA	40 41
6	SCHEDULE OF CONTRIBUTIONS – EMPLOYEES' RETIREMENT SYSTEM OF GEORGIA	42
7	SCHEDULE OF CONTRIBUTIONS - SCHOOL OPEB FUND	43
8	NOTES TO THE REQUIRED SUPPLEMENTARY INFORMATION	44
9	SCHEDULE OF REVENUES, EXPENDITURES AND CHANGES IN FUND BALANCES - BUDGET AND ACTUAL	
	GENERAL FUND	45

OGLETHORPE COUNTY BOARD OF EDUCATION

- TABLE OF CONTENTS -

		<u>Page</u>
	SECTION I	
	FINANCIAL	
SCHEDU	ULES	
	SUPPLEMENTARY INFORMATION	
11	SCHEDULE OF EXPENDITURES OF FEDERAL AWARDS SCHEDULE OF STATE REVENUE SCHEDULE OF APPROVED LOCAL OPTION SALES TAX PROJECTS	46 47 49
	SECTION II	
	COMPLIANCE AND INTERNAL CONTROL REPORTS	
AND ON	INDENT AUDITOR'S REPORT ON INTERNAL CONTROL OVER FINANCIAL REPORTING NOT COMPLIANCE AND OTHER MATTERS BASED ON AN AUDIT OF FINANCIAL MENTS PERFORMED IN ACCORDANCE WITH GOVERNMENT AUDITING STANDARDS	
	NDENT AUDITOR'S REPORT ON COMPLIANCE FOR EACH MAJOR FEDERAL PROGRAM AN IAL CONTROL OVER COMPLIANCE REQUIRED BY THE UNIFORM GUIDANCE	D ON
	SECTION III	
	AUDITEE'S RESPONSE TO PRIOR YEAR FINDINGS AND QUESTIONED COSTS	
SUMMA	ARY SCHEDULE OF PRIOR YEAR FINDINGS AND QUESTIONED COSTS	
	SECTION IV	
	FINDINGS AND QUESTIONED COSTS	

SCHEDULE OF FINDINGS AND QUESTIONED COSTS

SECTION I

FINANCIAL

270 Washington Street, S.W., Suite 4-101 Atlanta, Georgia 30334-8400

Greg S. Griffin STATE AUDITOR (404) 656-2174

INDEPENDENT AUDITOR'S REPORT

The Honorable Brian P. Kemp, Governor of Georgia
Members of the General Assembly of the State of Georgia
Members of the State Board of Education
and
Superintendent and Members of the
Oglethorpe County Board of Education

Report on the Financial Statements

We have audited the accompanying financial statements of the governmental activities, each major fund, and the aggregate remaining fund information of the Oglethorpe County Board of Education (School District), as of and for the year ended June 30, 2019, and the related notes to the financial statements, which collectively comprise the School District's basic financial statements as listed in the table of contents.

Management's Responsibility for the Financial Statements

Management is responsible for the preparation and fair presentation of these financial statements in accordance with accounting principles generally accepted in the United States of America; this includes the design, implementation, and maintenance of internal control relevant to the preparation and fair presentation of financial statements that are free from material misstatement, whether due to fraud or error.

Auditor's Responsibility

Our responsibility is to express opinions on these financial statements based on our audit. We conducted our audit in accordance with auditing standards generally accepted in the United States of America and the standards applicable to financial audits contained in *Government Auditing Standards*, issued by the Comptroller General of the United States. Those standards require that we plan and perform the audit to obtain reasonable assurance about whether the financial statements are free from material misstatement.

An audit involves performing procedures to obtain audit evidence about the amounts and disclosures in the financial statements. The procedures selected depend on the auditor's judgment, including the assessment of the risks of material misstatement of the financial statements, whether due to fraud or error. In making those risk assessments, the auditor considers internal control relevant to the entity's preparation and fair presentation of the financial statements in order to design audit procedures that are appropriate in the circumstances, but not for the purpose of expressing an opinion on the effectiveness of the entity's internal control. Accordingly, we express no such opinion. An audit also includes evaluating the appropriateness of accounting policies used and the reasonableness of significant accounting estimates made by management, as well as evaluating the overall presentation of the financial statements.

We believe that the audit evidence we have obtained is sufficient and appropriate to provide a basis for our audit opinions.

Opinions

In our opinion, the financial statements referred to above present fairly, in all material respects, the respective financial position of the of the governmental activities, each major fund, and the aggregate remaining fund information of the School District as of June 30, 2019, and the respective changes in financial position for the year then ended in accordance with accounting principles generally accepted in the United States of America.

Other Matters

Required Supplementary Information

Management has omitted the Management's Discussion and Analysis that accounting principles generally accepted in the United States of America require to be presented to supplement the basic financial statements. Such missing information, although not a part of the basic financial statements, is required by the Governmental Accounting Standards Board who considers it to be an essential part of financial reporting for placing the basic financial statements in an appropriate operational, economic, or historical context. Our opinion on the basic financial statements is not affected by this missing information.

Accounting principles generally accepted in the United States of America require that the required supplementary information listed in the table of contents be presented to supplement the basic financial statements. Such information, although not a part of the basic financial statements, is required by the Governmental Accounting Standards Board, who considers it to be an essential part of financial reporting for placing the basic financial statements in an appropriate operational, economic, or historical context. We have applied certain limited procedures to the required supplementary information in accordance with auditing standards generally accepted in the United States of America, which consisted of inquiries of management about the methods of preparing the information and comparing the information for consistency with management's responses to our inquiries, the basic financial statements, and other knowledge we obtained during our audit of the basic financial statements. We do not express an opinion or provide any assurance on the information because the limited procedures do not provide us with sufficient evidence to express an opinion or provide any assurance.

Other Information

Our audit was conducted for the purpose of forming opinions on the financial statements that collectively comprise the School District's basic financial statements. The accompanying supplementary information, as listed in the table of contents, is presented for the purposes of additional analysis and is not a required part of the basic financial statements. The Schedule of Expenditures of Federal Awards is presented for purposes of additional analysis as required by Title 2 U. S. Code of Federal Regulations (CFR) Part 200, Uniform Administrative Requirements, Cost Principles, and Audit Requirements for Federal Awards, and is also not a required part of the basic financial statements.

The accompanying supplementary information is the responsibility of management and was derived from and relates directly to the underlying accounting and other records used to prepare the basic financial statements. Such information has been subjected to the auditing procedures applied in the audit of the basic financial statements and certain additional procedures, including comparing and reconciling such information directly to the underlying accounting and other records used to prepare the basic financial statements or to the basic financial statements themselves, and other additional procedures in accordance with auditing standards generally accepted in the United States of America. In our opinion, the information is fairly stated, in all material respects, in relation to the basic financial statements taken as a whole.

Other Reporting Required by Government Auditing Standards


In accordance with *Government Auditing Standards*, we have also issued our report dated November 5, 2020 on our consideration of the School District's internal control over financial reporting and on our tests of its compliance with certain provisions of laws, regulations, contracts, and grant agreements and other matters. The purpose of that report is solely to describe the scope of our testing of internal control over financial reporting and compliance and the results of that testing, and not to provide an opinion on the effectiveness of the School District's internal control over financial reporting or on compliance. That report is an integral part of an audit performed in accordance with *Government Auditing Standards* in considering the School District's internal control over financial reporting and compliance.

A copy of this report has been filed as a permanent record in the office of the State Auditor and made available to the press of the State, as provided for by Official Code of Georgia Annotated section 50-6-24.

Respectfully submitted,

Greg S. Griffin State Auditor

November 5, 2020





OGLETHORPE COUNTY BOARD OF EDUCATION STATEMENT OF NET POSITION JUNE 30, 2019

	_	GOVERNMENTAL ACTIVITIES
ASSETS		
Cash and Cash Equivalents	\$	10,063,450.31
Investments		13,298.47
Receivables, Net Taxes		804,386.84
State Government		1,868,915.21
Federal Government		169,338.64
Other		803.93
Inventories		33,820.67
Prepaid Items		450.00
Restricted Assets		4 400 400 50
Cash and Investments with Fiscal Agent or Trustee		1,468,439.59 600,770.65
Capital Assets, Non-Depreciable Capital Assets, Depreciable (Net of Accumulated Depreciation)		37,867,603.05
oupliar 765005, Depreciable (Not of 76601110101010)	_	31,001,000.00
Total Assets	_	52,891,277.36
DEFERRED OUTFLOWS OF RESOURCES		
Deferred Charge on Debt Refunding		343,011.59
Related to Defined Benefit Pension Plans		4,431,028.53
Related to OPEB Plan		1,297,437.00
Total Deferred Outflows of Resources	_	6,071,477.12
LIABILITIES		
Accounts Payable		44,221.78
Salaries and Benefits Payable		2,741,028.70
Interest Payable		123,395.83
Contracts Payable		663,150.00
Net Pension Liability		19,363,479.00
Net OPEB Liability		17,850,256.00
Long-Term Liabilities Due Within One Year		1,789,121.11
Due in More Than One Year		18,319,653.73
Due in More than one real	_	10,013,033.13
Total Liabilities	_	60,894,306.15
DEFERRED INFLOWS OF RESOURCES		
Related to Defined Benefit Pension Plans		1,900,147.00
Related to OPEB Plan		3,838,351.00
Total Deferred Inflows of Resources		5,738,498.00
	_	3,738,438.00
NET POSITION		
Net Investment in Capital Assets		19,462,289.39
Restricted for		74.040.40
Continuation of Federal Programs Debt Service		74,049.40 953,667.49
Capital Projects		2,923,447.65
Donor Restricted Trust		57,685.65
Unrestricted (Deficit)		(31,141,189.25)
	_	, , , == ===
Total Not Desition	Φ.	(7.670.040.67)
Total Net Position	\$_	(7,670,049.67)

OGLETHORPE COUNTY BOARD OF EDUCATION STATEMENT OF ACTIVITIES FOR THE YEAR ENDED JUNE 30, 2019

			CHARGES FOR
	_	EXPENSES	SERVICES
COVEDNIMENTAL ACTIVITIES			
GOVERNMENTAL ACTIVITIES			
Instruction	\$	15,718,148.61 \$	93,631.85
Support Services			
Pupil Services		858,011.53	-
Improvement of Instructional Services		859,220.42	-
Educational Media Services		366,490.37	-
General Administration		266,144.42	-
School Administration		1,466,720.53	-
Business Administration		404,148.07	-
Maintenance and Operation of Plant		1,650,649.73	-
Student Transportation Services		1,635,917.43	-
Other Support Services		179,599.38	-
Operations of Non-Instructional Services			
Enterprise Operations		186,854.46	-
Food Services		1,068,957.48	165,679.46
Interest on Short-Term and Long-Term Debt	_	713,024.62	-
Total Governmental Activities	\$ <u></u>	25,373,887.05 \$	259,311.31

General Revenues

Taxes

Property Taxes

For Maintenance and Operations

For Debt Services

Sales Taxes

Special Purpose Local Option Sales Tax

For Capital Projects

Other Sales Tax

Grants and Contributions not Restricted to Specific Programs

Investment Earnings

Miscellaneous

Total General Revenues

Change in Net Position

Net Position - Beginning of Year

Net Position - End of Year

\$ (7,670,049.67)

_	OPERATING GRANTS AND CONTRIBUTIONS	_	CAPITAL GRANTS AND CONTRIBUTIONS		NET (EXPENSES) REVENUES AND CHANGES IN NET POSITION
\$	11,586,657.73	\$	-	\$	(4,037,859.0
	214,914.00		-		(643,097.5
	221,880.81		-		(637,339.6
	302,689.00		=		(63,801.3
	552,898.57		=		286,754.1
	717,135.43		-		(749,585.1
	2,259.53		-		(401,888.5
	664,366.52		-		(986,283.2
	578,814.08		154,440.00		(902,663.3
	138.28		=		(179,461.1
	-		-		(186,854.4
	849,132.00		-		(54,146.0
_	<u> </u>		-		(713,024.6
\$	15,690,885.95	\$	154,440.00		(9,269,249.7
					7,804,604.2 1,110,972.9
					1,110,972.9
					1,110,972.9 792,404.9
					1,110,972.9 792,404.9 158,429.1 1,414,328.0
				_	1,110,972.9 792,404.9 158,429.1 1,414,328.9 154,820.9
				-	1,110,972.9 792,404.9 158,429.
				-	1,110,972.9 792,404.9 158,429.1 1,414,328.0 154,820.4 461,229.4

OGLETHORPE COUNTY BOARD OF EDUCATION BALANCE SHEET GOVERNMENTAL FUNDS JUNE 30, 2019

	_	GENERAL FUND	_	CAPITAL PROJECTS FUND	_	DEBT SERVICE FUND	TOTAL
<u>ASSETS</u>							
Cash and Cash Equivalents Investments Receivables, Net	\$	4,338,049.42 13,298.47	\$	4,749,789.68	\$	975,611.21 \$	10,063,450.31 13,298.47
Taxes State Government Federal Government		681,716.12 1,868,915.21 169,338.64		66,829.26		55,841.46 -	804,386.84 1,868,915.21 169,338.64
Other Inventories		803.93 33,820.67		-		-	803.93 33,820.67
Prepaid Items Restricted Cash and Investments with a Fiscal Agent or Trustee	_	450.00	_	1,468,439.59		- 	450.00 1,468,439.59
Total Assets	\$ ₌	7,106,392.46	\$_	6,285,058.53	\$_	1,031,452.67 \$	14,422,903.66
LIABILITIES							
Accounts Payable Salaries and Benefits Payable Contracts Payable	\$	44,221.78 2,741,028.70 -	\$	- - 663,150.00	\$ 	- \$ - -	44,221.78 2,741,028.70 663,150.00
Total Liabilities	_	2,785,250.48	_	663,150.00	_	<u> </u>	3,448,400.48
DEFERRED INFLOWS OF RESOURCES							
Unavailable Revenue - Property Taxes	_	250,447.08	_	-	_	39,607.32	290,054.40
FUND BALANCES							
Nonspendable Restricted Assigned Unassigned	_	34,270.67 97,914.38 147,925.51 3,790,584.34	_	3,371,908.53 2,250,000.00 -		991,845.35 - -	34,270.67 4,461,668.26 2,397,925.51 3,790,584.34
Total Fund Balances	-	4,070,694.90	_	5,621,908.53		991,845.35	10,684,448.78
Total Liabilities, Deferred Inflows of Resources, and Fund Balances	\$_	7,106,392.46	\$_	6,285,058.53	\$_	1,031,452.67 \$	14,422,903.66

OGLETHORPE COUNTY BOARD OF EDUCATION RECONCILIATION OF THE GOVERNMENTAL FUNDS BALANCE SHEET TO THE STATEMENT OF NET POSITION JUNE 30, 2019

Total fund balances - governmental funds (Exhibit "C")		\$ 10,684,448.78
Amounts reported for governmental activities in the Statement of Net Position are different because:		
Capital assets used in governmental activities are not financial resources and therefore are not reported in the funds.		
Land Buildings and improvements Equipment Land improvements Accumulated depreciation	\$ 600,770.65 47,629,255.96 4,493,372.61 417,266.61 (14,672,292.13)	38,468,373.70
Some liabilities are not due and payable in the current period and, therefore, are not reported in the funds.		
Net pension liability Net OPEB liability	\$ (19,363,479.00) (17,850,256.00)	(37,213,735.00)
Deferred charges or credits on debt refundings are applicable to future periods and are therefore not reported in the funds and are amortized over the life of the new debt.		343,011.59
Deferred outflows and inflows of resources related to pensions/OPEB are applicable to future periods and, therefore, are not reported in the funds.		
Related to pensions Related to OPEB	\$ 2,530,881.53 (2,540,914.00)	(10,032.47)
Taxes that are not available to pay for current period expenditures are deferred in the funds.		290,054.40
Long-term liabilities, and related accrued interest, are not due and payable in the current period and therefore are not reported in the funds.		
Bonds payable Accrued interest payable Capital leases payable Unamortized bond premiums	\$ (7,838,399.97) (123,395.83) (11,725,622.21) (544,752.66)	 (20,232,170.67)
Net position of governmental activities (Exhibit "A")		\$ (7,670,049.67)

OGLETHORPE COUNTY BOARD OF EDUCATION STATEMENT OF REVENUES, EXPENDITURES AND CHANGES IN FUND BALANCES GOVERNMENTAL FUNDS YEAR ENDED JUNE 30, 2019

	GENERAL FUND	CAPITAL PROJECTS FUND	DEBT SERVICE FUND	TOTAL
REVENUES				
Property Taxes Sales Taxes State Funds Federal Funds Charges for Services Investment Earnings Miscellaneous	\$ 7,871,830.65 158,429.16 15,185,873.84 2,124,161.74 259,311.31 38,227.35 336,080.47	792,404.53 - - - 115,548.12	\$ 1,121,143.93 \$	8,992,974.58 950,833.69 15,185,873.84 2,124,161.74 259,311.31 154,820.56 461,229.47
Total Revenues	25,973,914.52	1,033,101.65	1,122,189.02	28,129,205.19
EXPENDITURES				
Current Instruction Support Services	15,437,027.84		-	15,437,027.84
Pupil Services	906,899.64 902,784.62		-	906,899.64 902,784.62
Improvement of Instructional Services Educational Media Services	384,200.16		-	384,200.16
General Administration	277,162.51		-	277,162.51
School Administration	1,548,534.87		-	1,548,534.87
Business Administration	423,276.43		60.31	423,336.74
Maintenance and Operation of Plant	1,639,270.32		-	1,639,270.32
Student Transportation Services Other Support Services	1,776,591.86 179,599.38		-	1,776,591.86 179,599.38
Enterprise Operations	186,854.46		-	186,854.46
Food Services Operation	1,142,177.75		-	1,142,177.75
Capital Outlay	-	5,554,382.71	-	5,554,382.71
Debt Services				
Principal	-	41,746.63	1,395,000.00	1,436,746.63
Dues and Fees Interest	-	496,848.80	1,000.00 322,325.00	1,000.00 819,173.80
interest		490,646.60	322,323.00	819,173.80
Total Expenditures	24,804,379.84	6,092,978.14	1,718,385.31	32,615,743.29
Revenues over (under) Expenditures	1,169,534.68	(5,059,876.49)	(596,196.29)	(4,486,538.10)
OTHER FINANCING SOURCES (USES)				
Transfers In Transfers Out	(1,029,836.00	1,029,836.00 (661,116.99)	661,116.99	1,690,952.99 (1,690,952.99)
Total Other Financing Sources (Uses)	(1,029,836.00	368,719.01	661,116.99	
Net Change in Fund Balances	139,698.68	(4,691,157.48)	64,920.70	(4,486,538.10)
Fund Balances - Beginning	3,930,996.22	10,313,066.01	926,924.65	15,170,986.88
Fund Balances - Ending	\$ 4,070,694.90	\$ 5,621,908.53	\$ 991,845.35	10,684,448.78


OGLETHORPE COUNTY BOARD OF EDUCATION RECONCILIATION OF THE GOVERNMENTAL FUNDS STATEMENT OF REVENUES, EXPENDITURES AND CHANGES IN FUND BALANCES TO THE STATEMENT OF ACTIVITIES JUNE 30, 2019

Net change in fund balances total governmental funds (Exhibit "E")		\$	(4,486,538.10)
Amounts reported for governmental activities in the Statement of Activities are different because:			
Governmental funds report capital outlays as expenditures. However, in the Statement of Activities, the cost of capital assets is allocated over their estimated useful lives as depreciation expense.			
Capital outlay Depreciation expense	\$ 5,556,696.39 (1,097,527.61)		4,459,168.78
Taxes reported in the Statement of Activities that do not provide current financial resources are not reported as revenues in the funds.			(77,397.43)
The issuance of long-term debt provides current financial resources to governmental funds, while the repayment of the principal of long-term debt consumes the current financial resources of governmental funds. Neither transaction, however, has any effect on net position. Also, governmental funds report the effect of premiums, discounts and the difference between the carrying value of refunded debt and the acquisition cost of refunded debt when debt is first issued. These amounts are deferred and amortized in the Statement of Activities.			
Amortization of deferred charge on refunding of bonds Bond principal retirements Revenue bond payments	\$ (76,224.79) 1,395,000.00 41,746.63	-	1,360,521.84
District pension contributions are reported as expenditures in the governmental funds when made. However, they are reported as deferred outflows of resources in the Statement of Net Position because the reported net pension/OPEB liability is measured a year before the District's report date. Pension/OPEB expense, which is the change in the net pension/OPEB liability adjusted for changes in deferred outflows and inflows of resources related to pensions/OPEB, is reported in the Statement of Activities.			
Pension expense OPEB expense	\$ 1,157,104.02 31,306.00	-	1,188,410.02
Some items reported in the Statement of Activities do not require the use of current financial resources and therefore are not reported as expenditures in governmental funds.			
Accrued interest on issuance of bonds Amortization of bond premium	\$ 21,812.50 161,561.47		183,373.97
Change in net position of governmental activities (Exhibit "B")		\$	2,627,539.08

OGLETHORPE COUNTY BOARD OF EDUCATION STATEMENT OF FIDUCIARY NET POSITION FIDUCIARY FUNDS JUNE 30, 2019

EXHIBIT "G"

	_	AGENCY FUNDS
<u>ASSETS</u>		
Cash and Cash Equivalents	\$ <u></u>	73,807.65
<u>LIABILITIES</u>		
Funds Held for Others	\$	73,807.56



NOTE 1: DESCRIPTION OF SCHOOL DISTRICT AND REPORTING ENTITY

REPORTING ENTITY

The Oglethorpe County Board of Education (School District) was established under the laws of the State of Georgia and operates under the guidance of a board elected by the voters and a Superintendent appointed by the Board. The School District is organized as a separate legal entity and has the power to levy taxes and issue bonds. Its budget is not subject to approval by any other entity. Accordingly, the School District is a primary government and consists of all the organizations that compose its legal entity.

NOTE 2: SUMMARY OF SIGNIFICANT ACCOUNTING POLICIES

The accompanying financial statements of the School District have been prepared in conformity with generally accepted accounting principles (GAAP) as prescribed by the Governmental Accounting Standards Board (GASB). GASB is the accepted standard-setting body for governmental accounting and financial reporting principles. The most significant of the School District's accounting policies are described below.

BASIS OF PRESENTATION

The School District's basic financial statements are collectively comprised of the government-wide financial statements, fund financial statements and notes to the basic financial statements. The government-wide statements focus on the School District as a whole, while the fund financial statements focus on major funds. Each presentation provides valuable information that can be analyzed and compared between years and between governments to enhance the information's usefulness.

GOVERNMENT-WIDE STATEMENTS:

The Statement of Net Position and the Statement of Activities display information about the financial activities of the overall School District, except for fiduciary activities. Eliminations have been made to minimize the double counting of internal activities. Governmental activities generally are financed through taxes, intergovernmental revenues, and other nonexchange transactions.

The Statement of Net Position presents the School District's non-fiduciary assets and liabilities, with the difference reported as net position. Net position is reported in three categories as follows:

- Net investment in capital assets consists of the School District's total investment in capital
 assets, net of accumulated depreciation, and reduced by outstanding debt obligations related
 to those capital assets. To the extent debt has been incurred but not yet expended for capital
 assets, such amounts are not included as a component of net investment in capital assets.
- 2. **Restricted net position** consists of resources for which the School District is legally or contractually obligated to spend in accordance with restrictions imposed by external third parties or imposed by law through constitutional provisions or enabling legislation.
- Unrestricted net position consists of resources not meeting the definition of the two preceding categories. Unrestricted net position often has constraints on resources imposed by management which can be removed or modified.

The Statement of Activities presents a comparison between direct expenses and program revenues for each function of the School District's governmental activities.

Direct expenses are those that are specifically associated with a program or function and, therefore, are clearly identifiable to a particular function. Indirect expenses (expenses of the School District related to the administration and support of the School District's programs, such as office and maintenance personnel and accounting) are not allocated to programs.

Program revenues include (a) charges paid by the recipients of goods or services offered by the programs and (b) grants and contributions that are restricted to meeting the operational or capital requirements of a particular program. Revenues that are not classified as program revenues, including all taxes, are presented as general revenues.

FUND FINANCIAL STATEMENTS

The fund financial statements provide information about the School District's funds, including fiduciary funds. Eliminations have been made to minimize the double counting of internal activities. Separate financial statements are presented for governmental and fiduciary funds. The emphasis of fund financial statements is on major governmental funds, each displayed in a separate column.

The School District reports the following major governmental funds:

- The general fund is the School District's primary operating fund. It accounts for and reports all financial resources not accounted for and reported in another fund.
- The capital projects fund accounts for and reports financial resources including Education Special Purpose Local Option Sales Tax (ESPLOST) that are restricted, committed or assigned for capital outlay expenditures, including the acquisition or construction of capital facilities and other capital assets.
- The debt service fund accounts for and reports financial resources that are restricted, committed, or assigned including taxes (property) legally restricted for the payment of general long-term principal and interest.

The School District reports the following fiduciary fund type:

• Agency funds are used to report resources held by the School District in a purely custodial capacity (assets equal liabilities) and do not involve measurement of results of operations.

BASIS OF ACCOUNTING

The basis of accounting determines when transactions are reported on the financial statements. The government-wide and fiduciary fund financial statements are reported using the economic resources measurement focus and the accrual basis of accounting. Revenues are recorded when earned and expenses are recorded at the time liabilities are incurred, regardless of when the related cash flows take place. Nonexchange transactions, in which the School District gives (or receives) value without directly receiving (or giving) equal value in exchange, include property taxes, sales taxes and grants. On an accrual basis, revenue from property taxes is recognized in the fiscal year for which the taxes are levied. Revenue from sales taxes is recognized in the fiscal year in which the underlying transaction (sale) takes place. Revenue from grants is recognized in the fiscal year in which all eligibility requirements have been satisfied.

The School District uses funds to report on its financial position and the results of its operations. Fund accounting is designed to demonstrate legal compliance and to aid financial management by segregating transactions related to certain governmental functions or activities. A fund is a separate accounting entity with a self-balancing set of accounts.

Governmental funds are reported using the current financial resources measurement focus and the modified accrual basis of accounting. Under this method, revenues are recognized when measurable and available. The School District considers all revenues reported in the governmental funds to be available if they are collected within sixty days after year-end. The School District considers all intergovernmental revenues to be available if they are collected within 120 days after year-end. Property taxes, sales taxes and interest are considered to be susceptible to accrual. Expenditures are recorded when the related fund liability is incurred, except for principal and interest on general long-term debt, which are recognized as expenditures to the extent they have matured. Capital asset acquisitions are reported as expenditures in governmental funds. Proceeds of general long-term liabilities and acquisitions under capital leases are reported as other financing sources.

The School District funds certain programs by a combination of specific cost-reimbursement grants, categorical grants, and general revenues. Thus, when program costs are incurred, there are both restricted and unrestricted net assets available to finance the program. It is the School District's policy to first apply grant resources to such programs, followed by cost-reimbursement grants, then general revenues.

NEW ACCOUNTING PRONOUNCEMENTS

In fiscal year 2019, the School District adopted Governmental Accounting Standards Board (GASB) Statement No. 83, *Certain Asset Retirement Obligations*. This statement addresses accounting and financial reporting for certain asset retirement obligations (AROs). An ARO is a legally enforceable liability associated with the retirement of a tangible capital asset. A government that has legal obligations to perform future asset retirement activities related to its tangible capital assets should recognize a liability based on the guidance in this statement. The adoption of this statement does not have a significant impact on the School District's financial statement.

In fiscal year 2019, the School District adopted Governmental Accounting Standards Board (GASB) Statement No. 88, Certain Disclosures Related to Debt, including Direct Borrowings and Direct Placements. The primary objective of this statement is to improve the information that is disclosed in notes to government financial statements related to debt, including direct borrowings and direct placements. It also clarifies which liabilities governments should include when disclosing information related to debt. The School District included additional information in the long-term liabilities note disclosure.

CASH AND CASH EQUIVALENTS

Cash and cash equivalents consist of cash on hand, demand deposits, investments in the State of Georgia local government investment pool (Georgia Fund 1) and short-term investments with original maturities of three months or less from the date of acquisition in authorized financial institutions. Official Code of Georgia Annotated (O.C.G.A.) §45-8-14 authorizes the School District to deposit its funds in one or more solvent banks, insured Federal savings and loan associations or insured chartered building and loan associations.

INVESTMENTS

The School District can invest its funds as permitted by O.C.G.A. §36-83-4. In selecting among options for investment or among institutional bids for deposits, the highest rate of return shall be the objective, given equivalent conditions of safety and liquidity.

Investments made by the School District in nonparticipating interest-earning contracts (such as certificates of deposit) and repurchase agreements are reported at cost. Participating interest-earning contracts and money market investments with a maturity at purchase of one year or less are reported at amortized cost. All other investments are reported at fair value.

For accounting purposes, certificates of deposit are classified as investments if they have an original maturity greater than three months when acquired.

RECEIVABLES

Receivables consist of amounts due from property and sales taxes, grant reimbursements due on Federal, State or other grants for expenditures made but not reimbursed and other receivables disclosed from information available. Receivables are recorded when either the asset or revenue recognition criteria has been met. Receivables recorded on the basic financial statements do not include any amounts which would necessitate the need for an allowance for uncollectible receivables.

INVENTORIES

Food Inventories

On the basic financial statements, inventories of donated food commodities used in the preparation of meals are reported at their Federally assigned value and purchased foods inventories are reported at cost (calculated on the first-in, first-out (basis). The School District uses the consumption method to account for inventories whereby donated food commodities are recorded as an asset and as revenue when received, and expenses/expenditures are recorded as the inventory items are used. Purchased foods are recorded as an asset when purchased and expenses/expenditures are recorded as the inventory items are used.

PREPAID ITEMS

Payments made to vendors for services that will benefit future accounting periods are recorded as prepaid items, in both the government-wide and governmental fund financial statements.

RESTRICTED ASSETS

Certain resources set aside for repayment of debt are classified as restricted assets on the Statement of Net Position because their use is limited by applicable debt statutes, e.g. Rutland Center revenue.

CAPITAL ASSETS

On the government-wide financial statements, capital assets are recorded at cost where historical records are available and at estimated historical cost based on appraisals or deflated current replacement cost where no historical records exist. Donated capital assets are recorded at the acquisition value on the date donated. The cost of normal maintenance and repairs that do not add to the value of assets or materially extend the useful lives of the assets is not capitalized. The School District does not capitalize book collections or works of art.

Capital acquisition and construction are recorded as expenditures in the governmental fund financial statements at the time of purchase (including ancillary charges), and the related assets are reported as capital assets in the governmental activities' column in the government-wide financial statements.

Depreciation is computed using the straight-line for all assets, except land, and is used to allocate the actual or estimated historical cost of capital assets over estimated useful lives.

Capitalization thresholds and estimated useful lives of capital assets reported in the government-wide statements are as follows:

		Capitalization Policy	Estimated Useful Life
Land	_	ALL	N/A
Land Improvements	\$	50,000.00	20 to 80 Years
Buildings and Improvements	\$	100,000.00	50 to 80 Years
Equipment	\$	25,000.00	5 to 20 Years
Intangible Assets	\$	200,000.00	10 to 20 Years

DEFERRED OUTFLOWS/INFLOWS OF RESOURCES

In addition to assets, the statement of financial position will report a separate section for deferred outflows of resources. This separate financial statement element represents a consumption of resources that applies to a future period(s) and therefore will not be recognized as an outflow of resources (expense/expenditure) until then.

In addition to liabilities, the statement of financial position will report a separate section for deferred inflows of resources. This separate financial statement element represents an acquisition of resources that applies to a future period(s) and therefore will not be recognized as an inflow of resources (revenue) until that time.

LONG-TERM LIABILITIES AND BOND DISCOUNTS/PREMIUMS

In the School District's government-wide financial statements, outstanding debt is reported as liabilities. Bond premiums and discounts and the difference between the reacquisition price and the net carrying value of refunded debt are deferred and amortized over the life of the bonds using the straight-line method. To conform to generally accepted accounting principles, bond premiums and discounts should be amortized using the effective interest method. The effect of this deviation is deemed to be immaterial to the fair presentation of the basic financial statements. Bond issuance costs are recognized as an outflow of resources in the fiscal year in which the bonds are issued.

In the governmental fund financial statements, the School District recognizes the proceeds of debt and premiums as other financing sources of the current period. Bond issuance costs are reported as debt service expenditures.

PENSIONS

For purposes of measuring the net pension liability, deferred outflows of resources and deferred inflows of resources related to pensions, and pension expense, information about the pension plan's fiduciary net position and additions to/deductions from the plan's fiduciary net position have been determined on the same basis as they are reported by the plan. For this purpose, benefit payments (including refunds of employee contributions) are recognized when due and payable in accordance with the benefit terms. Investments are reported at fair value.

POSTEMPLOYMENT BENEFITS OTHER THAN PENSIONS (OPEB)

For purposes of measuring the net OPEB liability, deferred outflows of resources and deferred inflows of resources related to OPEB, and OPEB expense, information about the fiduciary net position of the Georgia School Employees Postemployment Benefit Fund (School OPEB Fund) and additions to/deductions from School OPEB Fund fiduciary net position have been determined on the same basis as they are reported by School OPEB Fund. For this purpose, benefit payments are recognized when due and payable in accordance with the benefit terms. Investments are reported at fair value.

FUND BALANCES

Fund balance for governmental funds is reported in classifications that comprise a hierarchy based primarily on the extent to which the government is bound to honor constraints on the specific purposes for which amounts in those funds can be spent.

The School District's fund balances are classified as follows:

Nonspendable consists of resources that cannot be spent either because they are in a nonspendable form or because they are legally or contractually required to be maintained intact.

Restricted consists of resources that can be used only for specific purposes pursuant constraints either (1) externally imposed by creditors, grantors, contributors, or laws and regulations of other governments or (2) imposed by law through constitutional provisions or enabling legislation.

Committed consists of resources that can be used only for specific purposes pursuant to constraints imposed by formal action of the Board. The Board is the School District's highest level of decision-making authority, and the formal action that is required to be taken to establish, modify, or rescind a fund balance commitment is a resolution approved by the Board. Committed fund balance also should incorporate contractual obligations to the extent that existing resources in the fund have been specifically committed for use in satisfying those contractual requirements.

Assigned consists of resources constrained by the School District's intent to be used for specific purposes but are neither restricted nor committed. The intent should be expressed by (1) the Board or (2) the budget or finance committee, or the Superintendent, or designee, to assign amounts to be used for specific purposes.

Unassigned consists of resources within the general fund not meeting the definition of any aforementioned category. The general fund should be the only fund that reports a positive unassigned fund balance amount. In other governmental funds, it may be necessary to report a negative unassigned fund balance.

USE OF ESTIMATES

The preparation of the financial statements in conformity with accounting principles generally accepted in the United States requires management to make estimates and assumptions that affect the amounts reported in the financial statements and accompanying notes. Actual results may differ from those estimates.

PROPERTY TAXES

The Oglethorpe County Board of Commissioners adopted the property tax levy for the 2018 tax digest year (calendar year) on July 16, 2018 (levy date) based on property values as of January 1, 2018. Taxes were due on December 20, 2018 (lien date). Taxes collected within the current fiscal year or within 60 days after year-end on the 2018 tax digest are reported as revenue in the governmental funds for fiscal year 2019. The Oglethorpe County Board of Commissioners bills and collects the property taxes for the School District, withholds 2.50% of taxes collected as a fee for tax collection and remits the balance of taxes collected to the School District. Property tax revenues, at the fund reporting level, during the fiscal year ended June 30, 2019, for maintenance and operations amounted to \$7,256,720.75 and for school bonds amounted to \$1,121,143.93.

The tax millage rates levied for the 2018 tax year (calendar year) for the School District were as follows (a mill equals \$1 per thousand dollars of assessed value):

School Operations	18.884	mills
School Bonds	2.980	mills
		='
	21.864	mills

Additionally, Title Ad Valorem Tax revenues, at the fund reporting level, amounted to \$615,109.90 during fiscal year ended June 30, 2019.

SALES TAXES

Education Special Purpose Local Option Sales Tax (ESPLOST), at the fund reporting level, during the year amounted to \$792,404.53 and is to be used for capital outlay for educational purposes or debt service. This sales tax was authorized by local referendum and the sales tax must be re-authorized at least every five years.

NOTE 3: BUDGETARY DATA

The budget is a complete financial plan for the School District's fiscal year and is based upon careful estimates of expenditures together with probable funding sources. The budget is legally adopted each year for the general fund. There is no statutory prohibition regarding over expenditure of the budget at any level. The budget for all governmental funds is prepared and adopted by fund and function. The legal level of budgetary control was established by the Board at the aggregate fund level. The budget for the general fund was prepared in accordance with accounting principles generally accepted in the United States of America.

The budgetary process begins with the School District's administration presenting an initial budget for the Board's review. The administration makes revisions as necessary based on the Board's guidelines, and a tentative budget is approved. After approval of this tentative budget by the Board, such budget is advertised at least once in a newspaper of general circulation in the locality, as well as the School District's website. At the next regularly scheduled meeting of the Board after advertisement, the Board

receives comments on the tentative budget, makes revisions as necessary and adopts a final budget. The approved budget is then submitted, in accordance with provisions of O.C.G.A. §20-2-167(c), to the Georgia Department of Education. The Board may increase or decrease the budget at any time during the year. All unexpended budget authority lapses at fiscal year-end.

The Superintendent is authorized by the Board to approve adjustments of no more than 5% of the amount budgeted for expenditures in any budget function for any fund. The Superintendent shall report any such adjustments to the Board. If expenditure of funds in any budget function for any fund is anticipated to be more than 5% of the budgeted amount, the Superintendent shall request Board approval for the budget amendment. Any position or expenditure not previously approved in the annual budget that exceeds \$5,000.00 shall require Board approval unless the Superintendent deems the position or purchase an emergency. In such case, the expenditure shall be reported to the Board at its regularly scheduled meeting. Under no circumstance is the Superintendent or other staff person authorized to spend funds that exceed the total budget without approval by the Board.

See the General Fund Schedule of Revenues, Expenditures and Changes in Fund Balances – Budget to Actual in the Supplementary Information Section for a detail of any over/under expenditures during the fiscal year under review.

NOTE 4: DEPOSITS, CASH EQUIVALENTS AND INVESTMENTS

COLLATERALIZATION OF DEPOSITS

O.C.G.A. § 45-8-12 provides that there shall not be on deposit at any time in any depository for a time longer than ten days a sum of money which has not been secured by surety bond, by guarantee of insurance, or by collateral. The aggregate of the face value of such surety bond and the market value of securities pledged shall be equal to not less than 110% of the public funds being secured after the deduction of the amount of deposit insurance. If a depository elects the pooled method (O.C.G.A. § 45-8-13.1) the aggregate of the market value of the securities pledged to secure a pool of public funds shall be not less than 110% of the daily pool balance.

Acceptable security for deposits consists of any one of or any combination of the following:

- (1) Surety bond signed by a surety company duly qualified and authorized to transact business within the State of Georgia,
- (2) Insurance on accounts provided by the Federal Deposit Insurance Corporation,
- (3) Bonds, bills, notes, certificates of indebtedness or other direct obligations of the United States or of the State of Georgia.
- (4) Bonds, bills, notes, certificates of indebtedness or other obligations of the counties or municipalities of the State of Georgia,
- (5) Bonds of any public authority created by the laws of the State of Georgia, providing that the statute that created the authority authorized the use of the bonds for this purpose,
- (6) Industrial revenue bonds and bonds of development authorities created by the laws of the State of Georgia, and
- (7) Bonds, bills, notes, certificates of indebtedness, or other obligations of a subsidiary corporation of the United States government, which are fully guaranteed by the United States government both as to principal and interest or debt obligations issued by or securities guaranteed by the Federal Land Bank, the Federal Home Loan Bank, the Federal Intermediate Credit Bank, the Central Bank for Cooperatives, the Farm Credit Banks, the Federal Home Loan Mortgage Association, and the Federal National Mortgage Association.

The School District participates in the state's secure Deposit Program (SDP), a multi-bank pledging pool. The SDP requires participating banks that accept public deposits in Georgia to operate under the policy and procedures of the program. The Georgia Office of State Treasurer (OST) sets the collateral requirements and pledging level for each covered depository. There are four tiers of collateralization levels specifying percentages of eligible securities to secure covered deposits: 25%, 50%, 75%, and 110%. The SDP also provides for collateral levels to be increased in amount of up to 25% if economic or financial conditions warrant. The program lists the types of eligible collateral. The OST approves authorized custodians.

In accordance with the SDP, if a covered depository defaults, losses to public depositors are first satisfied with any applicable insurance, followed by demands of payment under any letters of credit or sale of the covered depository's collateral. If necessary, any remaining losses are to be satisfied by assessments made against the other participating covered depositories. Therefore, for disclosure purposes, all deposits of the SDP are considered to be fully collateralized.

CATEGORIZATION OF DEPOSITS

Custodial credit risk is the risk that in the event of a bank failure, the School District's deposits may not be returned to it. The School District does not have a deposit policy for custodial credit risk. At June 30, 2019, the School District had deposits with a carrying amount of \$7,371,927.10, and a bank balance of \$7,643,547.78. The bank balances insured by Federal depository insurance were \$410,696.42 and the bank balances included in the State's Secure Deposit Program (SDP) were \$7,232,851.36.

Reconciliation of cash and cash equivalents balances to carrying value of deposits:

Cash and cash equivalents	
Statement of Net Position	\$ 10,063,450.31
Statement of Fiduciary Net Position	73,807.65
Total cash and cash equivalents	10,137,257.96
Add: Deposits with original maturity of three months or more reported as investments	13,298.47
Less: Investment pools reported as cash and cash equivalents Georgia Fund 1	2,778,629.33
Total carrying value of deposits - June 30, 2019	\$ 7.371.927.10

CATEGORIZATION OF CASH EQUIVALENTS

The School District reported cash equivalents of \$2,778,629.33 in Georgia Fund 1, a local government investment pool, which is included in the cash balances above. Georgia Fund 1 is not registered with the SEC as an investment company and does not operate in a manner consistent with the SEC's Rule 2a-7 of the Investment Company Act of 1940. The investment is valued at the pool's share price, \$1.00 per share, which approximates fair value. The pool is an AAAf rated investment pool by Standard and Poor's. The weighted average maturity of Georgia Fund 1 may not exceed 60 days. The weighted average maturity for Georgia Fund 1 on June 30, 2019, was 39 days.

Georgia Fund 1, administered by the State of Georgia, Office of the State Treasurer, is not required to be categorized since the School District did not own any specific identifiable securities in the pool. The investment policy of the State of Georgia, Office of the State Treasurer for the Georgia Fund 1, does not provide for investment in derivatives or similar investments. Additional information on the Georgia Fund 1 is disclosed in the *State of Georgia* Comprehensive Annual Financial Report. This audit can be obtained from the Georgia Department of Audits and Accounts at www.audits.ga.gov/SGD/CAFR.html.

CATEGORIZATION OF INVESTMENTS

At June 30, 2019, the School District had \$13,298.47 invested in certificates of deposit, which are included in the categorization of deposits shown above, and \$1,468,439.59 in various other types of investments. The various other investments are categorized as follows:

			Investment Maturity
Investment Type	_	Fair Value	Less Than 1 Year
Debt Securities U. S. Treasuries Obligations	\$	1,422,828.94	\$ 1,422,828.94
Bond Mutual Funds	-	45,610.65	45,610.65
Total Investments	\$_	1,468,439.59	\$ 1,468,439.59

Fair Value of Investments

The School District measures and records its investments using fair value measurement guidelines established by generally accepted accounting principles. These guidelines recognize a three-tiered fair value hierarchy, as follows:

- Level 1: Quoted prices for identical investments in active markets;
- Level 2: Observable inputs other than quoted market prices; and,
- Level 3: Unobservable inputs.

The School District has the following recurring fair value measurements as of June 30, 2019:

U.S. Treasury Obligations of \$1,422,828.94 and Bond Mutual Funds of \$45,610.65 are valued using quoted prices for identical instruments in the market (Level 1 inputs).

Interest Rate Risk

Interest rate risk is the risk that changes in interest rates of debt investment will adversely affect the fair value of an investment. The School District does not have a formal policy for managing interest rate risk.

Custodial Credit Risk

Custodial credit risk for investments is the risk that, in the event of the failure of the counterparty to a transaction, the School District will not be able to recover the value of the investment or collateral securities that are in the possession of an outside party. The School District does not have a formal policy for managing custodial credit risk.

At June 30, 2019, \$1,422,828.94 of the School District's applicable investments were held by the investment's counterparty, in the School District's name. Additionally, \$45,610.65 of applicable investments were uninsured and unregistered with securities held by the counterparty or by its trust department of agent, but not in the School District's name.

Credit Quality Risk

Credit quality risk is the risk that an issuer or other counterparty to an investment will not fulfill its obligations. State law limits investments to those prescribed O.C.G.A. §36-83-4. The School District does not have a formal policy that would further limit its investment choices or one that addresses credit risk.

As discussed above, \$45,610.65 is invested in Bond Mutual Funds, \$1,422,828.94 is invested in U.S. Treasury Obligations, which are rated as AAA for credit quality risks.

Concentration of Credit Risk

Concentration of credit risk is the risk of loss attributed to the magnitude of a government's investment in a single issuer. The School District does not have a formal policy for managing concentration of credit risk. More than 5% of the School District's investments are in U.S. Treasury Obligations. This investment is over 96% of the School District's total investments.

NOTE 5: RESTRICTED ASSETS

The restricted investment balance, totaling \$1,468,439.59 are restricted for an Energy Efficiency Lease Agreement pledged to pay for energy efficiency improvements as outlined in the ABM Building solutions agreement (\$1,422,828.93) and the Rutland Center revenue bonds (\$45,610.66) as they mature.

NOTE 6: CAPITAL ASSETS

The following is a summary of changes in the capital assets for governmental activities during the fiscal year:

		Balances						Balances
	_	July 1, 2018 Increase				Decreases		June 30, 2019
Governmental Activities								
Capital Assets, Not Being Depreciated: Land	\$	600,770.65	ф		\$		\$	600 770 65
	Ф	•	\$	-	Ф	-	Ф	600,770.65
Construction in Progress	-	5,092,381.00		5,095,859.00		10,188,240.00		-
Total Capital Assets Not Being Depreciated	_	5,693,151.65		5,095,859.00		10,188,240.00		600,770.65
Capital Assets Being Depreciated								
Buildings and Improvements		37,771,046.96		9,858,209.00		-		47,629,255.96
Equipment		3,724,123.55		790,868.39		21,619.33		4,493,372.61
Land Improvements		417,266.61		-		-		417,266.61
Less Accumulated Depreciation for:								
Buildings and Improvements		10,001,996.46		935,998.81		-		10,937,995.27
Equipment		3,177,121.08		161,528.80		21,619.33		3,317,030.55
Land Improvements	_	417,266.31		-		-		417,266.31
Total Capital Assets, Being Depreciated, Net	_	28,316,053.27		9,551,549.78				37,867,603.05
Governmental Activities Capital Assets - Net	\$_	34,009,204.92	\$	14,647,408.78	\$	10,188,240.00	\$	38,468,373.70

Current year depreciation expense by function is as follows:

Instruction		\$	742,822.91
Support Services			
Educational Media Services	\$ 4,566.50		
General Administration	4,108.40		
Maintenance and Operation of Plant	201,458.16		
Student Transportation Services	 135,261.24		345,394.30
Food Services		_	9,310.40
		_	
		\$_	1,097,527.61

NOTE 7: INTERFUND TRANSFERS

INTERFUND TRANSFERS

Interfund transfers for the year ended June 30, 2019, consisted of the following:

	_	sfers	From	
		General		Capital Projects
Transfers to	_	Fund		Fund
Capital Projects Fund	\$	1,029,836.00	\$	-
Debt Service Fund		-		661,116.99
Total	\$	1,029,836.00	\$	661,116.99

Transfers are used to move property tax revenues collected by the general fund to the capital projects fund as required match or supplemental funding source for capital construction projects and to pay bond principal and interest payments on revenue bonds. Transfers were also made to move Education Special Purpose Local Option Sales Tax (ESPLOST) revenues collected by the capital projects fund to the debt service fund to pay bond principal and interest payments.

NOTE 8: LONG-TERM LIABILITIES

The changes in long-term liabilities during the fiscal year for governmental activities were as follows:

	Governmental Activities											
	-	Balance						Balance		Due Within One		
	-	July 1, 2018	_	Additions		Deductions		June 30, 2019		Year		
General Obligation (G.O.) Bonds	\$	9,190,000.00	\$	-	\$	1,395,000.00	\$	7,795,000.00	\$	1,445,000.00		
Unamortized Bond Premiums		706,314.13		-		161,561.47		544,752.66		121,056.14		
Energy Efficiency Leases		11,725,622.21		-		-		11,725,622.21		179,665.00		
Revenue Bonds	_	85,146.60	_	-		41,746.63		43,399.97		43,399.97		
	\$	21,707,082.94	\$_	-	- \$-	1,598,308.10	\$	20,108,774.84	\$	1,789,121.11		

In the event that the School District would default on their G.O. bond principal and interest payments, the underwriter or beneficial owner may take actions (including court orders) to cause the School District to comply with its obligations, and the cost to the School District to perform its obligations would be paid solely from funds lawfully available for this purpose.

Additional security is provided by the State of Georgia Intercept Program, for which in the event of default or untimely payments, pursuant to O.C.G.A. §20-2-170, the State Board will transfer amounts from any state appropriation to the Debt Service Account Custodian necessary for the payment of debt.

GENERAL OBLIGATION DEBT OUTSTANDING

The School District's bonded debt consists of various issues of general obligation bonds that are generally noncallable with interest payable semiannually. Bond proceeds primarily pay for acquiring or constructing capital facilities. Bonds have also been issued to advance-refund previously issued bonds. The School District repays general obligation bonds from voter-approved property and sales taxes. General obligation bonds are direct obligations and pledge the full faith and credit of the School District.

Of the total amount originally authorized, \$495,000.00 remains unissued. General obligation bonds currently outstanding are as follows:

Description	Interest Rates	Issue Date	Maturity Date	Amount Issued		Outstanding
General Government - Series 2008	4.00% - 5.00%	4/14/2008	8/1/2018 \$	14,500,000.00	\$	-
General Government - Refunding - Series 2015	2.00% - 4.00%	4/9/2015	8/1/2023	8,740,000.00		7,795,000.00
			\$	23,240,000.00	\$_	7,795,000.00

The following schedule details debt service requirements to maturity for the School District's total general obligation bonds payable:

		General Obliga	Unamortized	
Fiscal Year Ended June 30:	_	Principal	Interest	 Bond Premium
2020	\$	1,445,000.00 \$	267,250.00	\$ 121,056.14
2021		1,500,000.00	208,350.00	121,056.14
2022		1,565,000.00	154,875.00	121,056.14
2023		1,610,000.00	99,200.00	121,056.14
2024	_	1,675,000.00	33,500.00	60,528.10
Total Principal and Interest	\$_	7,795,000.00 \$	763,175.00	\$ 544,752.66

REVENUE BONDS

The School District entered into a contract with the Northeast Georgia Regional Educational Service Agency, dated June 1, 2006, for the issuance of revenue bonds to provide funds for the construction and subsequent lease of the Rutland Center. Under the terms of the agreement, the School District will make annual payments through July 15, 2020. Under the terms of the contract, the Northeast Georgia Regional Educational Service Agency issued \$475,332.97 in revenue bonds on behalf of the School District. The obligation of the School District is absolute and unconditional so long as any of the bonds remain outstanding. Under the contract, the School District will exercise its power of taxation to the extent necessary to pay the amounts required to be paid by the contract.

Debt currently outstanding under Revenue Bonds is as follows:

	Interest			Amount	Amount
Purpose	Rate	Issue Date	Maturity Date	Issued	Outstanding
General Government - Rutland Center Revenue Bonds	4.16%	6/16/2006	8/1/2020	\$ 475,332.97	\$ 43,399.97

The following is a schedule of total revenue bond payments:

Fiscal Year Ended June 30:	Principal			Interest
				_
2020	\$	43,399.97	\$	1,805.44

The School District has acquired land and a building under the provisions of the revenue bond lease agreement.

The following assets were acquired through revenue bonds and are reflected in the capital asset note at fiscal year-end:

	_	Governmental Activities
Buildings and Improvements Land Less: Accumulated Depreciation	\$	392,043.06 47,234.00 82,178.00
	\$_	357,099.06

OBLIGATIONS UNDER ENERGY EFFICIENCY LEASES

An energy efficiency lease agreement dated April 16, 2018 was executed by and between the School District, the lessee, and First Security Finance, Inc., the lessor. The agreement authorized the borrowing of \$11,725,622.21 for the purchase of energy efficiency equipment, machinery, supplies, building modifications and other energy saving items. Payments of the lease shall be made from the School District's capital projects fund.

The School District's outstanding obligations from an energy efficiency lease agreement related to governmental activities of \$11,725,622.21 contain a provision that in an event of default, the lessor has the option of declaring outstanding amounts immediately due and payable or they make take possession of project, equipment, machinery or supplies.

Energy efficiency leases currently outstanding are as follows:

							Amount
Purpose	Interest Rate	Issue Date	Maturity Date	_	Amount Issued	_	Outstanding
				-			
Energy Lease Purchase Agreement	4.39%	4/16/2018	4/1/2039	\$	11,725,622.21	\$_	11,725,622.21

The following is a schedule of total energy efficiency lease payments:

Fiscal Year Ended June 30:	Principal		I Interest	
2020	\$	179,665.00	\$	512,782.99
2021		189,066.00		504,792.52
2022		11,000.00		498,457.77
2023		363,032.93		494,143.59
2024		389,986.69		477,913.84
2025 - 2029		2,416,253.04		2,101,374.60
2030 - 2034		3,385,701.02		1,480,358.62
2035 - 2039		4,790,917.53		605,898.08
				•
Total Principal and Interest	\$	11,725,622.21	\$	6,675,722.01

The following assets were acquired through the energy efficiency lease and are reflected in the capital asset note at fiscal year-end:

		Governmental
		Activities
Buildings and Improvements	\$	9,858,209.00
Less: Accumulated Depreciation		189,998.03
	\$_	9,668,210.97

NOTE 9: RISK MANAGEMENT

INSURANCE

Georgia School Boards Association Risk and Insurance Management System

The School District participates in the Georgia School Boards Association Risk and Insurance Management System (the System), a public entity risk pool organized on July 1, 1994, to develop and administer a plan to reduce risk of loss on account of general liability, motor vehicle liability, or property damage, including safety engineering and other loss prevention and control techniques, and to administer one or more groups of self-insurance funds, including the processing and defense of claims brought against members of the system. The School District pays an annual premium to the System for its general insurance coverage. Additional coverage is provided through agreements by the System with other companies according to their specialty for property, boiler and machinery (including coverage for flood and earthquake), general liability (including coverage for sexual harassment, molestation and abuse), errors and omissions, crime and automobile risks. Payment of excess insurance for the System varies by line of coverage.

WORKERS' COMPENSATION

Georgia School Boards Association Workers' Compensation Fund

The School District participates in the Georgia School Boards Association Workers' Compensation Fund (the Fund), a public entity risk pool organized on July 1, 1992, to develop, implement, and administer a program of workers' compensation self-insurance for its member organizations. The School District pays an annual premium to the Fund for its Workers' Compensation insurance coverage. Excess insurance coverage is provided through an agreement by the Fund with the Safety National Casualty Corporation to provide coverage for potential losses sustained by the Fund in excess of \$550 thousand loss per occurrence, up to the statutory limit. Employers' Liability insurance coverage is also provided by Safety National Casualty Corporation to provide coverage for

potential losses sustained by the Fund in excess of \$550 thousand loss per occurrence, up to \$2.0 million. In addition to the \$550,000.00 per occurrence retention, the Fund also retains an additional \$200,000.00 per year corridor retention.

UNEMPLOYMENT COMPENSATION

The School District is self-insured with regard to unemployment compensation claims. The School District accounts for claims within the general fund with expenses/expenditures and liability being reported when it is probable that a loss has occurred, and the amount of that loss can be reasonably estimated.

Changes in the unemployment compensation claims liability during the last two fiscal years are as follows:

	Beginning		Claims and						
	of Year		Changes in		Changes in Clain		Claims		End of Year
	 Liability		Estimates		Paid		Liability		
2018	\$ -	\$	4,030.00	\$	4,030.00	\$	-		
2019	\$ -	\$	-	\$	-	\$	-		

SURETY BOND

The School District purchased a surety bond to provide additional insurance coverage as follows:

Position Covered	Amount		
Superintendent	\$	100,000.00	

NOTE 10: FUND BALANCE CLASSIFICATION DETAILS

Fund Balance, June 30, 2019

The School District's financial statements include the following amounts presented in the aggregate at June 30, 2019:

Nonspendable				
Inventories	\$	33,820.67		
Prepaid Assets		450.00	\$	34,270.67
Restricted	_			
Continuation of Federal Programs	\$	40,228.73		
Capital Projects		3,371,908.53		
Debt Service		991,845.35		
Other (Donor Restricted Trust)		57,685.65		4,461,668.26
Assigned	-		-	
School Activity Accounts	\$	147,925.51		
Local Capital Outlay Projects		2,250,000.00		2,397,925.51
Unassigned	_			3,790,584.34
			_	_

When multiple categories of fund balance are available for expenditure, the School District will start with the most restricted category and spend those funds first before moving down to the next category with available funds.

\$ 10,684,448.78

NOTE 11: SIGNIFICANT COMMITMENTS

OPERATING LEASES

The School District leases copiers under the provisions of one or more long-term lease agreements classified as operating leases for accounting purposes. Rental expenditures under the terms of the operating leases(s) totaled \$56,210.28 for governmental activities for the year ended June 30, 2019. The following future minimum lease payments were required under operating leases at June 30, 2019:

Year Ending	 Governmental Funds
2020 2021 2022 2023	\$ 56,210.28 55,428.10 51,517.20 17,172.40
Total	\$ 180,327.98

NOTE 12: SIGNIFICANT CONTINGENT LIABILITIES

FEDERAL GRANTS

Amounts received or receivable principally from the Federal government are subject to audit and review by grantor agencies. This could result in requests for reimbursement to the grantor agency for any costs which are disallowed under grant terms. Any disallowances resulting from the grantor audit may become a liability of the School District. However, the School District believes that such disallowances, if any, will be immaterial to its overall financial position.

LITIGATION

The School District is a defendant in various legal proceedings pertaining to matters incidental to the performance of routine School District operations. The ultimate disposition of these proceedings is not presently determinable but is not believed to have a material adverse effect on the financial condition of the School District.

NOTE 13: OTHER POST-EMPLOYMENT BENEFITS (OPEB)

GEORGIA SCHOOL PERSONNEL POST-EMPLOYMENT HEALTH BENEFIT FUND

Plan Description: Certified teachers and non-certified public school employees of the School District as defined in §20-2-875 of the Official Code of Georgia Annotated (O.C.G.A.) are provided OPEB through the School OPEB Fund - a cost-sharing multiple-employer defined benefit postemployment healthcare plan, reported as an employee trust fund and administered by a Board of Community Health (Board). Title 20 of the O.C.G.A. assigns the authority to establish and amend the benefit terms of the group health plan to the Board.

Benefits Provided: The School OPEB Fund provides healthcare benefits for retirees and their dependents due under the group health plan for public school teachers, including librarians, other certified employees of public schools, regional educational service agencies and non-certified public school employees. Retiree medical eligibility is attained when an employee retires and is immediately eligible to draw a retirement annuity from Employees' Retirement System (ERS), Georgia Judicial Retirement System (JRS), Legislative Retirement System (LRS), Teachers Retirement System (TRS) or Public School Employees Retirement System (PSERS). If elected, dependent coverage starts on the same day as retiree coverage. Medicare-eligible retirees are offered Standard and Premium Medicare Advantage plan options. Non-Medicare eligible retiree plan options include Health Reimbursement

Arrangement (HRA), Health Maintenance Organization (HMO) and a High Deductible Health Plan (HDHP). The School OPEB Fund also pays for administrative expenses of the fund. By law, no other use of the assets of the School OPEB Fund is permitted.

Contributions: As established by the Board, the School OPEB Fund is substantially funded on a payas-you-go basis; that is, annual cost of providing benefits will be financed in the same year as claims occur. Contributions to the School OPEB Fund from the School District were \$782,166.00 for the year ended June 30, 2019. Active employees are not required to contribute to the School OPEB Fund.

OPEB Liabilities, OPEB Expense, and Deferred Outflows of Resources and Deferred Inflows of Resources Related to OPEB

At June 30, 2019, the School District reported a liability of \$17,850,256.00 for its proportionate share of the net OPEB liability. The net OPEB liability was measured as of June 30, 2018. The total OPEB liability used to calculate the net OPEB liability was based on an actuarial valuation as of June 30, 2017. An expected total OPEB liability as of June 30, 2018 was determined using standard roll-forward techniques. The School District's proportion of the net OPEB liability was actuarially determined based on employer contributions during the fiscal year ended June 30, 2018. At June 30, 2018, the School District's proportion was 0.140446%, which was an increase of 0.004431% from its proportion measured as of June 30, 2017.

For the year ended June 30, 2019, the School District recognized OPEB expense of \$750,860.00. At June 30, 2019, the School District reported deferred outflows of resources and deferred inflows of resources related to OPEB from the following sources:

	_	OPEB		
		Deferred	Deferred	
		Outflows of		Inflows of
		Resources		Resources
Differences between expected and actual experience	\$	-	\$	406,023.00
Changes of assumptions		-		3,023,919.00
Net difference between projected and actual earnings on OPEB plan investments		24,151.00		-
Changes in proportion and differences between School District contributions and proportionate share of contributions		491,120.00		408,409.00
School District contributions subsequent to the measurement date	_	782,166.00		
Total	\$_	1,297,437.00	\$_	3,838,351.00

School District contributions subsequent to the measurement date are \$782,166.00 reported as deferred outflows of resources and will be recognized as a reduction of the net OPEB liability in the year ended June 30, 2020. Other amounts reported as deferred outflows of resources and deferred inflows of resources related to OPEB will be recognized in OPEB expense as follows:

Year Ended June 30:	OPEB		
	_	_	
2020	\$	(664,929.00)	
2021	\$	(664,929.00)	
2022	\$	(664,929.00)	
2023	\$	(666,372.00)	
2024	\$	(505,666.00)	
Thereafter	\$	(156,255.00)	

Actuarial assumptions: The total OPEB liability as of June 30, 2018 was determined by an actuarial valuation as of June 30, 2017 using the following actuarial assumptions and other inputs, applied to all periods included in the measurement and rolled forward to the measurement date of June 30, 2018:

OPEB:

Inflation	2.75%
Salary increases	3.25% - 9.00%, including inflation
Long-term expected rate of return	7.30%, compounded annually, net of investment expense, and including
Healthcare cost trend rate	inflation
Pre-Medicare Eligible	7.50%
Medicare Eligible	5.50%
Ultimate trend rate	
Pre-Medicare Eligible	4.75%
Medicare Eligible	4.75%
Year of Ultimate trend rate	
Pre-Medicare Eligible	2028
Medicare Eligible	2022

Mortality rates were based on the RP-2000 Combined Mortality Table for Males or Females, as appropriate, with adjustments for mortality improvements based on Scale BB as follows:

- For TRS members: The RP-2000 White Collar Mortality Table projected to 2025 with projection scale BB (set forward 1 year for males) is used for death after service retirement and beneficiaries. The RP-2000 Disabled Mortality Table projected to 2025 with projection scale BB (set forward two years for males and four years for females) is used for death after disability retirement.
- For PSERS members: The RP-2000 Blue-Collar Mortality Table projected to 2025 with projection scale BB (set forward 3 years for males and 2 years for females) is used for the period after service retirement and for beneficiaries of deceased members. The RP-2000 Disabled Mortality Table projected to 2025 with projection scale BB (set forward 5 years for both males and females) is used for the period after disability retirement.

The actuarial assumptions used in the June 30, 2017 valuation were based on the results of an actuarial experience study for the pension systems, which covered the five-year period ending June 30, 2014.

The remaining actuarial assumptions (e.g., initial per capita costs, health care cost trends, rate of plan participation, rates of plan election, etc.) used in the June 30, 2017 valuation were based on a review of recent plan experience done concurrently with the June 30, 2017 valuation.

Projection of benefits for financial reporting purposes are based on the substantive plan (the plan as understood by the employer and plan members) and include the types of benefits provided at the time of each valuation and the historical pattern of sharing of benefit costs between the employer and plan members to that point. The actuarial methods and assumptions used include techniques that are designed to reduce the effects of short-term volatility in actuarial accrued liabilities and the actuarial value of assets, consistent with the long-term perspective of the calculation.

The long-term expected rate of return on OPEB plan investments was determined using a log-normal distribution analysis in which best-estimate ranges of expected future real rates of return (expected nominal returns, net of investment expense and the assumed rate of inflation) are developed for each major asset class. These ranges are combined to produce the long-term expected rate of return by weighting the expected future real rates of return by the target asset allocation percentage and by adding expected inflation. During fiscal year 2018, the School OPEB fund updated their investment strategy to a more long-term approach. The target allocation and best estimates of arithmetic real rates of return for each major asset class are summarized in the following table:

Asset class	Target allocation	Long-Term Expected Real Rate of Return*		
Fixed income	30.00%	(0.50)%		
Domestic Stocks Large Cap	37.20%	9.00%		
Domestic Stocks Mid Cap	3.40%	12.00%		
Domestic Stocks Small Cap	1.40%	13.50%		
Int'l Stocks - Developed Mkt	17.80%	8.00%		
Int'l Stocks - Emerging Mkt	5.20%	12.00%		
Alternatives	5.00%	10.50%		
Total	100.00%			

*Net of Inflation

Discount rate: The discount rate has changed since the prior measurement date from 3.58% to 3.87%. In order to measure the total OPEB liability for the School OPEB Fund, a single equivalent interest rate of 3.87% was used as the discount rate. This is comprised mainly of the yield or index rate for 20-year tax-exempt general obligation municipal bonds with an average rating of AA or higher (3.87% per the Bond Buyers Index). The projection of cash flows used to determine the discount rate assumed that contributions from members and from the employer will be made at the current level as averaged over the last five years, adjusted for annual projected changes in headcount. Projected future benefit payments for all current plan members were projected through 2118. Based on these assumptions, the OPEB plan's fiduciary net position was projected to be available to make OPEB payments for inactive employees through year 2018. Therefore, the calculated discount rate of 3.87% was applied to all periods of projected benefit payments to determine the total OPEB liability.

Sensitivity of the School District's proportionate share of the net OPEB liability to changes in the discount rate: The following presents the School District's proportionate share of the net OPEB liability calculated using the discount rate of 3.87%, as well as what the School District's proportionate share of the net OPEB liability would be if it were calculated using a discount rate that is 1-percentage-point lower (2.87%) or 1 percentage-point higher (4.87%) than the current discount rate:

		1% Decrease		Current Discount		1% Increase	
	_	(2.87%)	_	Rate (3.87%)	_	(4.87%)	_
School District's proportionate share							
of the Net OPEB Liability	\$	20,843,501.00	\$	17,850,256.00	\$	15,436,516.00	

Sensitivity of the School District's proportionate share of the net OPEB liability to changes in the healthcare cost trend rates: The following presents the School District's proportionate share of the net OPEB liability, as well as what the School District's proportionate share of the net OPEB liability would be if it were calculated using healthcare cost trend rates that are 1-percentage-point lower or 1-percentage-point higher than the current healthcare cost trend rates:

		Current Healthcare						
	_	1% Decrease	_	Cost Trend Rate	. <u>-</u>	1% Increase		
School District's proportionate share of								
the Net OPEB Liability	\$	15,006,854.00	\$	17,850,256.00	\$	21,484,018.00		

OPEB plan fiduciary net position: Detailed information about the OPEB plan's fiduciary net position is available in the Comprehensive Annual Financial Report (CAFR) which is publicly available at https://sao.georgia.gov/comprehensive-annual-financial-reports.

NOTE 14: RETIREMENT PLANS

The School District participates in various retirement plans administered by the State of Georgia, as further explained below.

TEACHERS RETIREMENT SYSTEM OF GEORGIA (TRS)

Plan Description: All teachers of the School District as defined in O.C.G.A §47-3-60 and certain other support personnel as defined by §47-3-63 are provided a pension through the Teachers Retirement System of Georgia (TRS). TRS, a cost-sharing multiple-employer defined benefit pension plan, is administered by the TRS Board of Trustees (TRS Board). Title 47 of the *O.C.G.A.* assigns the authority to establish and amend the benefit provisions to the State Legislature. The Teachers Retirement System of Georgia issues a publicly available separate financial report that can be obtained at www.trsga.com/publications.

Benefits Provided: TRS provides service retirement, disability retirement, and death benefits. Normal retirement benefits are determined as 2% of the average of the employee's two highest paid consecutive years of service, multiplied by the number of years of creditable service up to 40 years. An employee is eligible for normal service retirement after 30 years of creditable service, regardless of age, or after 10 years of service and attainment of age 60. Ten years of service is required for disability and death benefits eligibility. Disability benefits are based on the employee's creditable service and compensation up to the time of disability. Death benefits equal the amount that would be payable to the employee's beneficiary had the employee retired on the date of death. Death benefits are based on the employee's creditable service and compensation up to the date of death.

Contributions: Per Title 47 of the O.C.G.A., contribution requirements of active employees and participating employers, as actuarially determined, are established and may be amended by the TRS Board. Pursuant to O.C.G.A. §47-3-63, the employer contributions for certain full-time public school support personnel are funded on behalf of the employer by the State of Georgia. Contributions are expected to finance the costs of benefits earned by employees during the year, with an additional amount to finance any unfunded accrued liability. Employees were required to contribute 6.00% of

their annual pay during fiscal year 2019. The School District's contractually required contribution rate for the year ended June 30, 2019 was 20.90% of annual School District payroll, of which 20.77% of payroll was required from the School District and 0.13% of payroll was required from the State. For the current fiscal year, employer contributions to the pension plan were \$2,692,024.53 and \$16,049.64 from the School District and the State, respectively.

EMPLOYEES' RETIREMENT SYSTEM

Plan description: The Employees' Retirement System of Georgia (ERS) is a cost-sharing multiple-employer defined benefit pension plan established by the Georgia General Assembly during the 1949 Legislative Session for the purpose of providing retirement allowances for employees of the State of Georgia and its political subdivisions. ERS is directed by a Board of Trustees. Title 47 of the O.C.G.A. assigns the authority to establish and amend the benefit provisions to the State Legislature. ERS issues a publicly available financial report that can be obtained at www.ers.ga.gov/formspubs/formspubs/formspubs/formspubs.

Benefits provided: The ERS Plan supports three benefit tiers: Old Plan, New Plan, and Georgia State Employees' Pension and Savings Plan (GSEPS). Employees under the old plan started membership prior to July 1, 1982 and are subject to plan provisions in effect prior to July 1, 1982. Members hired on or after July 1, 1982 but prior to January 1, 2009 are new plan members subject to modified plan provisions. Effective January 1, 2009, new state employees and rehired state employees who did not retain membership rights under the Old or New Plans are members of GSEPS. ERS members hired prior to January 1, 2009 also have the option to irrevocably change their membership to GSEPS.

Under the old plan, the new plan, and GSEPS, a member may retire and receive normal retirement benefits after completion of 10 years of creditable service and attainment of age 60 or 30 years of creditable service regardless of age. Additionally, there are some provisions allowing for early retirement after 25 years of creditable service for members under age 60.

Retirement benefits paid to members are based upon the monthly average of the member's highest 24 consecutive calendar months, multiplied by the number of years of creditable service, multiplied by the applicable benefit factor. Annually, postretirement cost-of-living adjustments may also be made to members' benefits, provided the members were hired prior to July 1, 2009. The normal retirement pension is payable monthly for life; however, options are available for distribution of the member's monthly pension, at reduced rates, to a designated beneficiary upon the member's death. Death and disability benefits are also available through ERS.

Contributions: Member contributions under the old plan are 4% of annual compensation, up to \$4,200.00, plus 6% of annual compensation in excess of \$4,200.00. Under the old plan, the state pays member contributions in excess of 1.25% of annual compensation. Under the old plan, these state contributions are included in the members' accounts for refund purposes and are used in the computation of the members' earnable compensation for the purpose of computing retirement benefits. Member contributions under the new plan and GSEPS are 1.25% of annual compensation. The School District's contractually required contribution rate, actuarially determined annually, for the year ended June 30, 2019 was 24.78% of annual covered payroll for old and new plan members and 21.78% for GSEPS members. The rates include the annual actuarially determined employer contributions rate of 24.66% of annual covered payroll of new and old plan members and 21.66% of GSEPS members, plus a 0.12% adjustment for the HB 751 one-time benefit adjustment of 3% to retired state employees. Contributions are expected to finance the costs of benefits earned by employees during the year, with an additional amount to finance any unfunded accrued liability. Employer contributions to the pension plan were \$0.00 for the current fiscal year.

PUBLIC SCHOOL EMPLOYEES RETIREMENT SYSTEM (PSERS)

Plan description: PSERS is a cost-sharing multiple-employer defined benefit pension plan established by the Georgia General Assembly in 1969 for the purpose of providing retirement allowances for public school employees who are not eligible for membership in the Teachers Retirement System of Georgia. The ERS Board of Trustees, plus two additional trustees, administers PSERS. Title 47 of the O.C.G.A. assigns the authority to establish and amend the benefit provisions to the State Legislature. PSERS issues a publicly available financial report that can be obtained at www.ers.ga.gov/formspubs/formspubs/formspubs/formspubs.

Benefits provided: A member may retire and elect to receive normal monthly retirement benefits after completion of ten years of creditable service and attainment of age 65. A member may choose to receive reduced benefits after age 60 and upon completion of ten years of service.

Upon retirement, the member will receive a monthly benefit of \$15.00, multiplied by the number of years of creditable service. Death and disability benefits are also available through PSERS. Additionally, PSERS may make periodic cost-of-living adjustments to the monthly benefits. Upon termination of employment, member contributions with accumulated interest are refundable upon request by the member. However, if an otherwise vested member terminates and withdraws his/her member contribution, the member forfeits all rights to retirement benefits.

Contributions: The general assembly makes an annual appropriation to cover the employer contribution to PSERS on behalf of local school employees (bus drivers, cafeteria workers, and maintenance staff). The annual employer contribution required by statute is actuarially determined and paid directly to PSERS by the State Treasurer in accordance with O.C.G.A. §47-4-29(a) and 60(b). Contributions are expected to finance the costs of benefits earned by employees during the year, with an additional amount to finance any unfunded accrued liability.

Individuals who became members prior to July 1, 2012 contribute \$4 per month for nine months each fiscal year. Individuals who became members on or after July 1, 2012 contribute \$10 per month for nine months each fiscal year. The State of Georgia, although not the employer of PSERS members, is required by statute to make employer contributions actuarially determined and approved and certified by the PSERS Board of Trustees. The current fiscal year contribution was \$52,838.00.

Pension Liabilities, Pension Expense, and Deferred Outflows of Resources and Deferred Inflows of Resources Related to Pensions

At June 30, 2019, the School District reported a liability of \$19,363,479.00 for its proportionate share of the net pension liability for TRS (\$19,360,314.00) and ERS (\$3,165.00).

The TRS net pension liability reflected a reduction for support provided to the School District by the State of Georgia for certain public school support personnel. The amount recognized by the School District as its proportionate share of the net pension liability, the related State of Georgia support, and the total portion of the net pension liability that was associated with the School District were as follows:

School District's proportionate share of the net pension liability \$ 19,360,314.00

State of Georgia's proportionate share of the net pension liability associated with the School District \$ 120,283.00

Total \$ 19,480,597.00

The net pension liability for TRS and ERS was measured as of June 30, 2018. The total pension liability used to calculate the net pension liability was based on an actuarial valuation as of June 30, 2017. An expected total pension liability as of June 30, 2018 was determined using standard roll-forward techniques. The School District's proportion of the net pension liability was based on contributions to TRS and ERS during the fiscal year ended June 30, 2018.

At June 30, 2018, the School District's TRS proportion was 0.104300%, which was an increase of 0.000635% from its proportion measured as of June 30, 2017. At June 30, 2018, the School District's ERS proportion was 0.000077%, which was a decrease of 0.000324% from its proportion measured as of June 30, 2017.

At June 30, 2019, the School District did not have a PSERS liability for a proportionate share of the net pension liability because of a Special Funding Situation with the State of Georgia, which is responsible for the net pension liability of the plan. The amount of the State's proportionate share of the net pension liability associated with the School District is \$325,521.00.

The PSERS net pension liability was measured as of June 30, 2018. The total pension liability used to calculate the net pension liability was based on an actuarial valuation as of June 30, 2017. An expected total pension liability as of June 30, 2018 was determined using standard roll-forward techniques. The State's proportion of the net pension liability associated with the School District was based on actuarially determined contributions paid by the State during the fiscal year ended June 30, 2018.

For the year ended June 30, 2019, the School District recognized pension expense of \$1,536,014.00 for TRS, (\$1,093.00) for ERS and \$75,370.00 for PSERS and revenue of (\$56,864.00) for TRS and \$75,370.00 for PSERS. The revenue is support provided by the State of Georgia. For TRS the State of Georgia support is provided only for certain support personnel.

At June 30, 2019, the School District reported deferred outflows of resources and deferred inflows of resources related to pensions from the following sources:

			TRS			ERS		
	-		_	Deferred Inflows of Resources	_	Deferred Outflows of Resources	_	Deferred Inflows of Resources
Differences between expected and actual experience	\$	1,281,680.00	\$	39,902.00	\$	98.00	\$	-
Changes of assumptions		292,140.00		-		149.00		-
Net difference between projected and actual earnings on pension plan investments		-		529,349.00		-		73.00
Changes in proportion and differences between School District contributions and proportionate share of contributions		161,031.00		1,322,813.00		3,906.00		8,010.00
School District contributions subsequent to the measurement date	_	2,692,024.53	_		_	-	_	
Total	\$_	4,426,875.53	\$_	1,892,064.00	\$_	4,153.00	\$_	8,083.00

The School District contributions subsequent to the measurement date for TRS and for ERS are reported as deferred outflows of resources and will be recognized as a reduction of the net pension liability in the year ended June 30, 2020. Other amounts reported as deferred outflows of resources and deferred inflows of resources related to pensions will be recognized in pension expense as follows:

Year Ended June 30:	_	TRS	_	ERS
2020	\$	555,199.00	\$	(863.00)
2021	\$	19,613.00	\$	(2,912.00)
2022	\$	(747,369.00)	\$	(121.00)
2023	\$	(5,154.00)	\$	(34.00)
2024	\$	20,498.00	\$	-

Actuarial assumptions: The total pension liability as of June 30, 2018 was determined by an actuarial valuation as of June 30, 2017, using the following actuarial assumptions, applied to all periods included in the measurement:

Teachers Retirement System:

Inflation 2.75%

Salary increases 3.25% – 9.00%, average, including inflation

Investment rate of return 7.50%, net of pension plan investment expense,

including inflation

Post-retirement mortality rates were based on the RP-2000 White Collar Mortality Table with future mortality improvement projected to 2025 with the Society of Actuaries' projection scale BB (set forward one year for males) for service requirements and dependent beneficiaries. The RP-2000 Disabled Mortality table with future mortality improvement projected to 2025 with Society of Actuaries' projection scale BB (set forward two years for males and four years for females) was used for the death after disability retirement. Rates of mortality in active service were based on the RP-2000 Employee Mortality Table projected to 2025 with projection scale BB.

The actuarial assumptions used in the June 30, 2017 valuation were based on the results of an actuarial experience study for the period July 1, 2009 – June 30, 2014.

Employees' Retirement System:

Inflation 2.75%

Salary increases 3.25% - 7.00%, including inflation

Investment rate of return 7.30%, net of pension plan investment expense,

including inflation

Post-retirement mortality rates were based on the RP-2000 Combined Mortality Table with future mortality improvement projected to 2025 with the Society of Actuaries' projection scale BB and set forward 2 years for both males and females for service retirements and dependent beneficiaries. The RP- 2000 Disabled Mortality Table with future mortality improvement projected to 2025 with Society of Actuaries' projection scale BB and set back 7 years for males and set forward 3 years for females was used for death after disability retirement. There is a margin for future mortality improvement in the tables used by the System. Based on the results of the most recent experience study adopted by the Board on December 17, 2015, the numbers of expected future deaths are 9-12% less than the actual number of deaths that occurred during the study period for service retirements and beneficiaries and for disability retirements. Rates of mortality in active service were based on the RP-2000 Employee Mortality Table projected to 2025 with projection scale BB.

The actuarial assumptions used in the June 30, 2017 valuation were based on the results of an actuarial experience study for the period July 1, 2009 – June 30, 2014.

Public School Employees Retirement System:

Inflation 2.75% Salary increases N/A

Investment rate of return 7.30%, net of pension plan investment expense,

including inflation

Post-retirement mortality rates were based on the RP-2000 Blue-Collar Mortality Table projected to 2025 with projection scale BB (set forward 3 years for males and 2 years for females) for the period after service retirements and for dependent beneficiaries. The RP-2000 Disabled Mortality projected to 2025 with projection scale BB (set forward 5 years for both males and females) was used for death after disability retirement. There is a margin for future mortality improvement in the tables used by the System. Based on the results of the most recent experience study adopted by the Board on December 17, 2015, the numbers of expected future deaths are 9-11% less than the actual number of deaths that occurred during the study period for healthy retirees and 9-11% less than expected under the selected table for disabled retirees. Rates of mortality in active service were based on the RP-2000 Employee Mortality Table projected to 2025 with projection scale BB.

The actuarial assumptions used in the June 30, 2017 valuation were based on the results of an actuarial experience study for the period July 1, 2009 – June 30, 2014.

The long-term expected rate of return on TRS, ERS and PSERS pension plan investments was determined using a log-normal distribution analysis in which best-estimate ranges of expected future real rates of return (expected returns, net of pension plan investment expense and inflation) are developed for each major asset class. These ranges are combined to produce the long-term expected rate of return by weighting the expected future real rates of return by the target asset allocation percentage and by adding expected inflation. The target asset allocation and best estimates of arithmetic real rates of return for each major asset class are summarized in the following table:

Asset class	TRS Target allocation	ERS/PSERS Target allocation	Long-term expected real rate of return*
Fixed income	30.00%	30.00%	(0.50)%
Domestic large stocks	39.80%	37.20%	9.00%
Domestic mid stocks	3.70%	3.40%	12.00%
Domestic small stocks	1.50%	1.40%	13.50%
International developed market stocks	19.40%	17.80%	8.00%
International emerging market stocks	5.60%	5.20%	12.00%
Alternative		5.00%	10.50%
Total	100.00%	100.00%	

^{*} Rates shown are net of the 2.75% assumed rate of inflation

Discount rate: The discount rate used to measure the total TRS pension liability was 7.50%. The discount rate used to measure the total ERS and PSERS pension liability was 7.30%. The projection of cash flows used to determine the discount rate assumed that plan member contributions will be made at the current contribution rate and that employer and nonemployer contributions will be made at rates equal to the difference between actuarially determined contribution rates and the member rate. Based on those assumptions, the TRS, ERS and PSERS pension plan's fiduciary net position was projected to be available to make all projected future benefit payments of current plan members. Therefore, the long-term expected rate of return on pension plan investments was applied to all periods of projected benefit payments to determine the total pension liability.

Sensitivity of the School District's proportionate share of the net pension liability to changes in the discount rate: The following presents the School District's proportionate share of the net pension liability calculated using the discount rate of 7.50% and 7.30%, as well as what the School District's proportionate share of the net pension liability would be if it were calculated using a discount rate that is 1-percentage-point lower (6.50% and 6.30%) or 1-percentage-point higher (8.50% and 8.30%) than the current rate:

Teachers Retirement System:	_	1% Decrease (6.50%)	Current Discount Rate (7.50%)	_	1% Increase (8.50%)
School District's proportionate share of the net pension liability	\$	32,317,908.00	\$ 19,360,314.00	\$	8,682,597.00
Employees' Retirement System:	_	1% Decrease (6.30%)	Current Discount Rate (7.30%)	_	1% Increase (8.30%)
School District's proportionate share of the net pension liability	\$	4,502.00	\$ 3,165.00	\$	2,026.00

Pension plan fiduciary net position: Detailed information about the pension plan's fiduciary net position is available in the separately issued TRS, ERS and PSERS financial report which is publicly available at www.trsga.com/publications and http://www.ers.ga.gov/formspubs/formspubs.html.

DEFINED CONTRIBUTION PLAN

On November 1, 2001, the School District began an employer paid 403(b) annuity plan for the group of employees covered under the Public School Employees Retirement System (PSERS). Recognizing that PSERS was a limited defined contribution and defined benefit plan which did not provide for an adequate retirement for this group of employees, it was the Board's desire to supplement the retirement of this group.

The School District selected Lincoln Financial Group as the provider of this plan. For each employee covered under PSERS, the Board began contributing to the plan a maximum of 2.25% of the employee's base pay.


The employee becomes vested upon enrollment in the plan.

Employer contributions for the current fiscal year and the preceding two fiscal years are as follows:

	Percentage	Required
 Fiscal Year	Contributed	 Contribution
2019	100%	\$ 213,465.47
2018	100%	\$ 220,288.14
2017	100%	\$ 217,592.00

NOTE 15: SUBSEQUENT EVENTS

In December 2019, a strain of coronavirus (COVID-19) began to spread worldwide, resulting in a severe impact to the United States economy in March 2020. The spread of COVID-19 has had a negative impact on virtually all businesses and individuals which comprise the tax base of all levels of government. The extent of this impact is uncertain but is expected to have negative results on financial operations, however the impact cannot be reasonably estimated at this time.



OGLETHORPE COUNTY BOARD OF EDUCATION REQUIRED SUPPLEMENTARY INFORMATION SCHEDULE OF PROPORTIONATE SHARE OF THE NET PENSION LIABILITY TEACHERS RETIREMENT SYSTEM OF GEORGIA FOR THE YEAR ENDED JUNE 30

Year Ended	School District's proportion of the net pension liability	pro	School District's portionate share of the net pension liability	propor	rate of Georgia's rtionate share of the t pension liability ated with the School District	 Total	School District's covered payroll	School District's proportionate share of the net pension liability as a percentage of its covered payroll	Plan fiduciary net position as a percentage of the total pension liability
2019	0.104300%	\$	19,360,314.00	\$	120,283.00	\$ 19,480,597.00	\$ 12,499,999.21	154.88%	80.27%
2018	0.103665%	\$	19,266,460.00	\$	213,731.00	\$ 19,480,191.00	\$ 12,049,030.72	159.90%	79.33%
2017	0.109202%	\$	22,529,590.00	\$	335,875.00	\$ 22,865,465.00	\$ 12,156,977.27	185.32%	76.06%
2016	0.119566%	\$	18,202,736.00	\$	265,507.00	\$ 18,468,243.00	\$ 12,800,091.72	142.21%	81.44%
2015	0.117766%	\$	14.878.181.00	\$	300,429,00	\$ 15.178.610.00	\$ 12.027.265.72	123.70%	84.03%

OGLETHORPE COUNTY BOARD OF EDUCATION REQUIRED SUPPLEMENTARY INFORMATION SCHEDULE OF PROPORTIONATE SHARE OF THE NET PENSION LIABILITY EMPLOYEES' RETIREMENT SYSTEM OF GEORGIA FOR THE YEAR ENDED JUNE 30

Year Ended	School District's proportion of the net pension liability	prop	chool District's ortionate share of et pension liability	chool District's overed payroll	School District's proportionate share of the net pension liability as a percentage of covered payroll	Plan fiduciary net position as a percentage of total pension liability	
2019	0.000077%	\$	3,165.00	\$ 1,965.60	161.02%	76.68%	
2018	0.000401%	\$	16,286.00	\$ 9,828.05	165.71%	76.33%	
2017	0.000000%	\$	-	\$ -	0.00%	72.34%	
2016	0.000522%	\$	21,148.00	\$ -	0.00%	76.20%	
2015	0.003174%	\$	119,045.00	\$ 71,479.00	166.55%	77.99%	

OGLETHORPE COUNTY BOARD OF EDUCATION REQUIRED SUPPLEMENTARY INFORMATION SCHEDULE OF PROPORTIONALT SHARE OF THE NET PENSION LIABILITY PUBLIC SCHOOL EMPLOYEES RETIREMENT SYSTEM OF GEORGIA FOR THE YEAR ENDED JUNE 30

Year Ended	School District's proportion of the net pension liability	propor	nool District's tionate share of net pension liability	proport net	ate of Georgia's tionate share of the pension liability ated with the School District	Total	chool District's overed payroll	School District's proportionate share of the net pension liability as a percentage of its covered payroll	Plan fiduciary net position as a percentage of the total pension liability
2019	0.00%	\$	-	\$	325,521.00	\$ 325,521.00	\$ 869,550.08	N/A	85.26%
2018	0.00%	\$	-	\$	273,648.00	\$ 273,648.00	\$ 836,120.36	N/A	85.69%
2017	0.00%	\$	-	\$	367,668.00	\$ 367,668.00	\$ 549,477.55	N/A	81.00%
2016	0.00%	\$	-	\$	242,736.00	\$ 242,736.00	\$ 592,524.69	N/A	87.00%
2015	0.00%	\$	-	\$	215,664.00	\$ 215,664.00	\$ 499,267.86	N/A	88.29%

OGLETHORPE COUNTY BOARD OF EDUCATION REQUIRED SUPPLEMENTARY INFORMATION SCHEDULE OF PROPORTIONATE SHARE OF THE NET OPEB LIABILITY SCHOOL OPEB FUND FOR THE YEAR ENDED JUNE 30

Year Ended	School District's proportion of the net OPEB liability	School District's proportionate share of the net OPEB liability	State of Georgia's proportionate share of the net OPEB liability associated with the School District	Total	School District's covered-employee payroll	School District's proportionate share of the net OPEB liability as a percentage of its covered- employee payroll	Plan fiduciary net position as a percentage of the total OPEB liability
2019	0.140446%	\$ 17,850,256.00	\$ -	\$ 17,850,256.00	\$ 10,607,296.51	168.28%	2.93%
2018	0.136015%	\$ 19,110,052.00	\$ -	\$ 19,110,052.00	\$ 9,845,563.53	194.10%	1.61%

OGLETHORPE COUNTY BOARD OF EDUCATION REQUIRED SUPPLEMENTARY INFORMATION SCHEDULE OF CONTRIBUTIONS TEACHERS RETIREMENT SYSTEM OF GEORGIA FOR THE YEAR ENDED JUNE 30

Year Ended	Contractually required contribution		Contributions in relation to the contractually required contribution		Contribution deficiency (excess)		School District's covered payroll		Contribution as a percentage of covered payroll	
2019	\$	2,692,024.53	\$	2,692,024.53	\$	-	\$	12,959,921.11	20.77%	
2018	\$	2,088,268.85	\$	2,088,268.85	\$	-	\$	12,499,999.21	16.71%	
2017	\$	1,700,560.76	\$	1,700,560.76	\$	-	\$	12,049,030.72	14.11%	
2016	\$	1,709,319.88	\$	1,709,319.88	\$	-	\$	12,156,977.27	14.06%	
2015	\$	1,659,082.78	\$	1,659,082.78	\$	-	\$	12,800,091.72	12.96%	

OGLETHORPE COUNTY BOARD OF EDUCATION REQUIRED SUPPLEMENTARY INFORMATION SCHEDULE OF CONTRIBUTIONS EMPLOYEES' RETIREMENT SYSTEM OF GEORGIA FOR THE YEAR ENDED JUNE 30

 Year Ended	Contractually required contribution		Contributions in relation to the contractually required contribution		Contribution deficiency (excess)		School District's covered payroll		Contribution as a percentage of covered payroll	
2019	\$	-	\$	-	\$	-	\$	-		
2018	\$	487.66	\$	487.66	\$	-	\$	1,965.60	24.81%	
2017	\$	2,438.34	\$	2,438.34	\$	-	\$	9,828.05	24.81%	

OGLETHORPE COUNTY BOARD OF EDUCATION REQUIRED SUPPLEMENTARY INFORMATION SCHEDULE OF CONTRIBUTIONS SCHOOL OPEB FUND FOR THE YEAR ENDED JUNE 30

				butions in relation to			School District's	Contribution as a		
V =	Contractually required		the contractually required		Co	ontribution deficiency	CC	overed-employee	percentage of covered-	
Year Ended		contribution		contribution		(excess) payroll		employee payroll		
2019	\$	782,166.00	\$	782,166.00	\$	-	\$	11,050,140.13	7.08%	
2018	\$	727,917.00	\$	727,917.00	\$	-	\$	10,607,296.51	6.86%	
2017	\$	709,194.00	\$	709,194.00	\$	-	\$	9,845,563.53	7.20%	

OGLETHORPE COUNTY BOARD OF EDUCATION NOTES TO THE REQUIRED SUPPLEMENTARY INFORMATION FOR THE YEAR ENDED JUNE 30, 2019

Teachers Retirement System

Changes of assumptions: On November 18, 2015, the Board adopted recommended changes to the economic and demographic assumptions utilized by the System. Primary among the changes were the updates to rates of mortality, retirement, disability, withdrawal and salary increases. The expectation of retired life mortality was changed to RP 2000 White Collar Mortality Table with future mortality improvement projected to 2025 with the Society of Actuaries' projection scale BB (set forward one year for males).

In 2010 and later, the expectation of retired life mortality was changed to the RP 2000 Mortality Tables rather than the 1994 Group Annuity Mortality Table, which was used prior to 2010. In 2010, rates of withdrawal, retirement, disability and mortality were adjusted to more closely reflect actual experience. In 2010, assumed rates of salary increase were adjusted to more closely reflect actual and anticipated experience.

Employees' Retirement System

Changes of benefit terms:

- A new benefit tier was added for members joining the System on and after July 1, 2009.
- A one-time 3% payment was granted to certain retirees and beneficiaries effective July 2016.
- A one-time 3% payment was granted to certain retirees and beneficiaries effective July 2017.

Changes of assumptions: On March 15, 2018, the Board adopted a new funding policy. Because of this new funding policy, the assumed investment rate of return was reduced from 7.50% to 7.40% for the June 30, 2017 actuarial valuation. In addition, based on the Board's new funding policy, the assumed investment rate of return was further reduced by 0.10% from 7.40% to 7.30% as of the June 30, 2018 measurement date. On December 17, 2015, the Board adopted recommended changes to the economic and demographic assumptions utilized by the System. Primary among the changes were the updates to rates of mortality, retirement, disability, withdrawal and salary increases.

Public School Employees Retirement System

Changes of assumptions: On March 15, 2018, the Board adopted a new funding policy. Because of this new funding policy, the assumed investment rate of return was reduced from 7.50% to 7.40% for June 30, 2017 actuarial valuation. In addition, based on the Board's new funding policy, the assumed investment rate of return was further reduced by 0.10% from 7.40% to 7.30% as of the June 30, 2018 measurement date.

On_December 17, 2015, the Board adopted recommended changes to the economic and demographic assumptions utilized by the System. Primary among the changes were the updates to rates of mortality, retirement and withdrawal. The expectation of retired life mortality was changed to the RP 2000 Blue Collar Mortality Table projected to 2025 with projection scale BB (set forward 3 years for males and 2 years for females).

In 2010 and later, the expectation of retired life mortality was changed to the RP 2000 Mortality Tables rather than the 1994 Group Annuity Mortality Table, which was used prior to 2010. In 2010, rates of withdrawal, retirement, disability and mortality were adjusted to more closely reflect actual experience.

School OPEB Fund

Changes of benefit terms: There have been no changes in benefit terms.

Changes of assumptions: June 30, 2017 valuation: the June 30, 2017 actuarial valuation was revised, for various factors, including the methodology used to determine how employees and retirees were assigned to each of the OPEB Funds and anticipated participation percentages. Current and former employees of State organizations (including technical colleges, community service boards and public health departments) are now assigned to the State OPEB fund based on their last employer payroll location: irrespective of retirement affiliation.

The discount rate was updated from 3.58% as of June 30, 2017 to 3.87% as of June 30, 2018.

OGLETHORPE COUNTY BOARD OF EDUCATION GENERAL FUND

SCHEDULE OF REVENUES, EXPENDITURES AND CHANGES IN FUND BALANCES BUDGET AND ACTUAL YEAR ENDED JUNE 30, 2019

	NONAPPF	NONAPPROPRIATED BUDGETS					VARIANCE	
	ORIGINAL (1)		FINAL (1)	·	AMOUNTS		OVER/UNDER	
REVENUES								
Property Taxes	\$ 7,329,767.	00 \$	7,329,767.00	\$	7,871,830.65	\$	542,063.65	
Sales Taxes	75,000.		75,000.00	*	158,429.16	*	83,429.16	
State Funds	14,946,916.		15,024,364.58		15,185,873.84		161,509.26	
Federal Funds	2,133,490.		2,420,734.70		2,124,161.74		(296,572.96)	
Charges for Services	230,563.		230,563.00		259,311.31		28,748.31	
Investment Earnings	12,361.		12,361.00		38,227.35		25,866.35	
Miscellaneous	241,359.		241,359.00		336,080.47		94,721.47	
Total Revenues	24,969,456.	70	25,334,149.28		25,973,914.52		639,765.24	
EXPENDITURES							_	
EXPENDITURES								
Current								
Instruction	15,437,332.0	00	15,586,800.58		15,437,027.84		149,772.74	
Support Services								
Pupil Services	882,418.		942,383.00		906,899.64		35,483.36	
Improvement of Instructional Services	960,274.		1,021,831.00		902,784.62		119,046.38	
Educational Media Services	428,141.		428,141.00		384,200.16		43,940.84	
General Administration	307,305.	00	307,228.00		277,162.51		30,065.49	
School Administration	1,553,508.		1,553,508.00		1,548,534.87		4,973.13	
Business Administration	480,899.	00	480,899.00		423,276.43		57,622.57	
Maintenance and Operation of Plant	1,665,261.	00	1,704,500.00		1,639,270.32		65,229.68	
Student Transportation Services	1,553,520.	00	1,607,881.00		1,776,591.86		(168,710.86)	
Other Support Services	204,672.	00	204,851.00		179,599.38		25,251.62	
Enterprise Operations	135,119.	00	135,119.00		186,854.46		(51,735.46)	
Food Services Operation	1,125,252.	16	1,125,252.46		1,142,177.75	_	(16,925.29)	
Total Expenditures	24,733,701.	16	25,098,394.04		24,804,379.84	_	294,014.20	
Excess of Revenues over (under) Expenditures	235,755.	24	235,755.24		1,169,534.68		933,779.44	
OTHER FINANCING SOURCES (USES)								
Other Uses	(229,836.	00)	(229,836.00)		(1,029,836.00)	_	(800,000.00)	
Net Change in Fund Balances	5,919.	24	5,919.24		139,698.68		133,779.44	
Fund Balances - Beginning	4,069,821.	90	4,069,821.90		3,930,996.22		(138,825.68)	
Adjustments			212.55			_	(212.55)	
Fund Balances - Ending	\$ 4,075,741.	L4_ \$	4,075,953.69	\$	4,070,694.90	\$	(5,258.79)	

Notes to the Schedule of Revenues, Expenditures and Changes in Fund Balances Budget and Actual

The accompanying schedule of revenues, expenditures and changes in fund balances budget and actual is presented on the modified accrual basis of accounting which is the basis of accounting used in the presentation of the fund financial statements.

OGLETHORPE COUNTY BOARD OF EDUCATION SCHEDULE OF EXPENDITURES OF FEDERAL AWARDS YEAR ENDED JUNE 30, 2019

		PASS- THROUGH ENTITY	
FUNDING AGENCY	CFDA	ID	EXPENDITURES
PROGRAM/GRANT	NUMBER	NUMBER	IN PERIOD
Agriculture, U. S. Department of Child Nutrition Cluster			
Pass-Through From Georgia Department of Education			
Food Services			
School Breakfast Program	10.553	195GA324N1099	
National School Lunch Program	10.555	195GA324N1099	847,603.73
Total Child Nutrition Cluster			1,045,150.76
Pass-Through From Georgia Department of Education Food Services			
Child Nutrition Discretionary Grants Limited Availability	10.579	185GA350N8103	52,875.70
Total U. S. Department of Agriculture			1,098,026.46
Special Education Cluster			
Pass-Through From Georgia Department of Education			
Special Education			
Grants to States	84.027	H027A170073	298,740.57
Grants to States	84.027	H027A180073	212,403.50
Preschool Grants	84.173	H173A170081	2,471.00
Preschool Grants	84.173	H173A180081	23,942.96
Total Special Education Cluster			537,558.03
Other Programs			
Pass-Through From Georgia Department of Education			
Career and Technical Education - Basic Grants to States	84.048	V048A180010	24,334.00
English Language Acquisition State Grants	84.365	S365A180010	7,213.38
Rural Education	84.358	S365B170010	14,957.05
Rural Education	84.358	S365B180010	35,391.75
Student Support and Academic Enrichment Program	84.424A	S424A170011	791.00
Student Support and Academic Enrichment Program	84.424A	S424A180011	17,616.46
Supporting Effective Instruction State Grants	84.367	S367A170001	4,190.03
Supporting Effective Instruction State Grants	84.367	S367A180001	57,383.42
Title I Grants to Local Educational Agencies	84.010	S010A170010	30,771.49
Title I Grants to Local Educational Agencies	84.010	S010A180010	494,412.86
Total Other Programs			687,061.44
Total U. S. Department of Education			1,224,619.47
Total Expenditures of Federal Awards		\$	2,322,645.93

Notes to the Schedule of Expenditures of Federal Awards

Note 1. Basis of Presentation

The accompanying schedule of expenditures of federal awards (the "Schedule") includes the federal award activity of the Oglethorpe County Board of Education (the "Board") under programs of the federal government for the year ended June 30, 2019. The information in this Schedule is presented in accordance with the requirements of Title 2 U.S. Code of Federal Regulations Part 200, Uniform Administrative Requirements, Cost Principles, and Audit Requirements for Federal Awards (Uniform Guidance). Because the Schedule presents only a selected portion of the operations of the Board, it is not intended to and does not present the financial position or changes in net position of the Board.

Note 2. Summary of Significant Accounting Policies


Expenditures reported on the Schedule are reported on the modified accrual basis of accounting. Such expenditures are recognized following the cost principles contained in the Uniform Guidance, wherein certain types of expenditures are not allowable or are limited as to reimbursement. The Board has elected to use the 10-percent de minimis indirect cost rate as allowed under the Uniform Guidance.

Note 3. Indirect Cost Rate

The Board has elected not to use 10-percent de minimus indirect cost rate as allowed under Uniform Guidance.

OGLETHORPE COUNTY BOARD OF EDUCATION SCHEDULE OF STATE REVENUE YEAR ENDED JUNE 30, 2019

	GOVERNMENTAL FUND TYPE GENERAL
GENCY/FUNDING	FUND
GRANTS	
Bright From the Start:	
Georgia Department of Early Care and Learning	
Pre-Kindergarten Program	\$ 216,492.6
Education, Georgia Department of	
Quality Basic Education	
Direct Instructional Cost	
Kindergarten Program	584,887.0
Kindergarten Program - Early Intervention Program	298,863.0
Primary Grades (1-3) Program	1,314,565.0
Primary Grades - Early Intervention (1-3) Program	803,448.0
Upper Elementary Grades (4-5) Program	662,429.0
Upper Elementary Grades - Early Intervention (4-5) Program	483,913.0
Middle School (6-8) Program	1,576,265.0
High School General Education (9-12) Program	1,341,014.
Vocational Laboratory (9-12) Program	469,431.0
Students with Disabilities	2,109,361.0
Gifted Student - Category VI	516,275.
Remedial Education Program	149,544.
Alternative Education Program	110,645.
English Speakers of Other Languages (ESOL)	155,096.
Media Center Program	266,672.
20 Days Additional Instruction	81,958.
Staff and Professional Development	42,873.
Principal Staff and Professional Development	1,080.
Indirect Cost	
Central Administration	484,965.0
School Administration	630,282.0
Facility Maintenance and Operations	543,121.0
Mid-term Adjustment Hold-Harmless	112,696.
Categorical Grants	
Pupil Transportation	
Regular	433,693.
Nursing Services	45,000.
Education Equalization Funding Grant	1,414,328.
Other State Programs	
Bus Purchases - State Allotment	154,440.
Food Services	28,856.
Math and Science Supplements	5,767.
One Time QBE adjustment	(137,970.
Preschool Disability Services	74,303.
School Safety Grant	39,239.
Teachers Retirement	16,049.
Vocational Education	53,454.
Office of the State Treasurer	
Public School Employees Retirement	52,838.
CONTRACT	
Human Resources, Georgia Department of	
Family Connection	50,000.
	\$ 15,185,873.8



OGLETHORPE COUNTY BOARD OF EDUCATION SCHEDULE OF APPROVED LOCAL OPTION SALES TAX PROJECTS YEAR ENDED JUNE 30, 2019

PROJECT	ORIGINAL ESTIMATED COST (1)	CURRENT ESTIMATED COSTS (2)	AMOUNT EXPENDED IN CURRENT YEAR (3)	AMOUNT EXPENDED IN PRIOR YEARS (3)	TOTAL COMPLETION COST	EXCESS PROCEEDS NOT EXPENDED	ESTIMATED COMPLETION DATE
2012 SPLOST							
Retiring outstanding general obligation debt of the School District previously incurred and issued with respect to capital outlay projects in the principal and interest amount not to exceed \$3,600,000.00 comprised of a portion of the School District's Series 2008 general obligation bonds coming due in the years 2014 through 2018; the following capital outlay projects (the "Projects") at a maximum cost of \$400,000.00;	\$ 3,600,000.00 \$	4,382,956.24 \$	583,203.42 \$	3,799,752.82 \$	4,382,956.24 \$		Completed
i. Making system-wide technology improvements, including, but not limited to, the acquisition and installation of instructional technology, security, and information systems hardware and associated software and accessories, and infrastructue at all schools and selected other facilities and;	5,000.00	-			-	-	Completed
Improving school facilities, purchasing school buses, school equipment, and safety and security equipment.	<u>395,000.00</u> 4,000,000.00	3,860,931.35 8,243,887.59		3,860,931.35 7,660,684.17	3,860,931.35 8,243,887.59	<u> </u>	Completed
2017 SPLOST							
Retiring outstanding general obligation debt of the School District previously incurred and issued with respect to capital outlay projects in the principal and interest amount not to exceed \$3,500,000.00 comprised of a portion of the School District's Series 2008 and 2015 general obligation and/or refunding bonds coming due in the years 2018 through 2023: and	3,500,000.00	3,500,000.00	77,913.57	-	-		June 30, 2023
The following capital outlay projects (the "Projects") at a maximum cost of \$500,000.00:	-	-	-	-	-	-	June 30, 2023
(i) Making system-wide technology improvements, including, but not limited to, the acquisition and installation of instruction technology, security, and information systems hardware and associated software and accessories, and infrastructure at all schools and selected other facilities and;	250,000.00	250,000.00			_		June 30, 2023
(ii) Improving school and/or athletic facilities, purchasing school buses, school equipment, and safety and security equipment.	250,000.00	250,000.00	101,308.76	-	÷	-	June 30, 2023
	4,000,000.00	4,000,000.00	179,222.33		<u>-</u>	-	
Total SPLOST	\$ 8,000,000.00 \$	12,243,887.59	762,425.75	7,660,684.17	8,243,887.59 \$	<u> </u>	

⁽¹⁾ The School District's original cost estimate as specified in the resolution calling for the imposition of the Local Option Sales Tax.

See notes to the basic financial statements.

⁽²⁾ The School District's current estimate of total cost for the projects, includes all cost from project inception to completion.

⁽³⁾ The voters of Oglethorpe County approved the imposition of a 1% sales tax to fund the above projects and retire associated debt. Amounts expended for the projects may include sales tax proceeds, state, local property taxes and/or other funds over the life of the project.

 $^{(4) \ \ \}text{Cost associated with the modernization of the high school gym are included in the above figures.}$

⁽⁵⁾ Cost of HVAC Equipment through Capital Outlay Funds for the Primary and Elementary School are included.

SECTION II

COMPLIANCE AND INTERNAL CONTROL REPORTS



270 Washington Street, S.W., Suite 4-101 Atlanta, Georgia 30334-8400

Greg S. Griffin STATE AUDITOR (404) 656-2174

INDEPENDENT AUDITOR'S REPORT ON INTERNAL CONTROL OVER FINANCIAL REPORTING AND ON COMPLIANCE AND OTHER MATTERS BASED ON AN AUDIT OF FINANCIAL STATEMENTS PERFORMED IN ACCORDANCE WITH GOVERNMENT AUDITING STANDARDS

The Honorable Brian P. Kemp, Governor of Georgia
Members of the General Assembly of the State of Georgia
Members of the State Board of Education
and
Superintendent and Members of the
Oglethorpe County Board of Education

We have audited, in accordance with the auditing standards generally accepted in the United States of America and the standards applicable to financial audits contained in *Government Auditing Standards* issued by the Comptroller General of the United States, the financial statements of the governmental activities, each major fund, and the aggregate remaining fund information of the Oglethorpe County Board of Education (School District), as of and for the year ended June 30, 2019, and the related notes to the financial statements, which collectively comprise the School District's basic financial statements, and have issued our report thereon dated November 5, 2020.

Internal Control Over Financial Reporting

In planning and performing our audit of the financial statements, we considered the School District's internal control over financial reporting (internal control) to determine the audit procedures that are appropriate in the circumstances for the purpose of expressing our opinions on the financial statements, but not for the purpose of expressing an opinion on the effectiveness of the School District's internal control. Accordingly, we do not express an opinion on the effectiveness of the School District's internal control.

A deficiency in internal control exists when the design or operation of a control does not allow management or employees, in the normal course of performing their assigned functions, to prevent, or detect and correct, misstatements on a timely basis. A material weakness is a deficiency, or combination of deficiencies, in internal control, such that there is a reasonable possibility that a material misstatement of the entity's financial statements will not be prevented, or detected and corrected on a timely basis. A significant deficiency is a deficiency, or a combination of deficiencies, in internal control that is less severe than a material weakness, yet important enough to merit attention by those charged with governance.

Our consideration of internal control was for the limited purpose described in the first paragraph of this section and was not designed to identify all deficiencies in internal control that might be material weaknesses or significant deficiencies. Given these limitations, during our audit we did not identify any deficiencies in internal control that we consider to be material weaknesses. However, material weaknesses may exist that have not been identified.

Compliance and Other Matters

As part of obtaining reasonable assurance about whether the School District's financial statements are free from material misstatement, we performed tests of its compliance with certain provisions of laws, regulations, contracts and grant agreements, noncompliance with which could have a direct and material effect on the determination of financial statement amounts. However, providing an opinion on compliance with those provisions was not an objective of our audit, and accordingly, we do not express such an opinion. The results of our tests disclosed no instances of noncompliance or other matters that are required to be reported under *Government Auditing Standards*.

Purpose of this Report

The purpose of this report is solely to describe the scope of our testing of internal control and compliance and the results of that testing, and not to provide an opinion on the effectiveness of the School District's internal control or on compliance. This report is an integral part of an audit performed in accordance with *Government Auditing Standards* in considering the School District's internal control and compliance. Accordingly, this communication is not suitable for any other purpose.

Respectfully submitted,

They S. Duff

Greg S. Griffin State Auditor

November 5, 2020



270 Washington Street, S.W., Suite 4-101 Atlanta, Georgia 30334-8400

Greg S. Griffin STATE AUDITOR (404) 656-2174

INDEPENDENT AUDITOR'S REPORT ON COMPLIANCE FOR EACH MAJOR FEDERAL PROGRAM AND REPORT ON INTERNAL CONTROL OVER COMPLIANCE REQUIRED BY THE UNIFORM GUIDANCE

The Honorable Brian P. Kemp, Governor of Georgia
Members of the General Assembly of the State of Georgia
Members of the State Board of Education
and
Superintendent and Members of the
Oglethorpe County Board of Education

Report on Compliance for Each Major Federal Program

We have audited the Oglethorpe County Board of Education (School District) compliance with the types of compliance requirements described in the *OMB Compliance Supplement* that could have a direct and material effect on each of its major federal programs for the year ended June 30, 2019. The School District's major federal programs are identified in the *Summary of Auditor's Results* section of the accompanying *Schedule of Findings and Questioned Costs*.

Management's Responsibility

Management is responsible for compliance with federal statutes, regulations, and the terms and conditions of its federal awards applicable to its federal programs.

Auditor's Responsibility

Our responsibility is to express an opinion on compliance for each of the School District's major federal programs based on our audit of the types of compliance requirements referred to above. We conducted our audit of compliance in accordance with auditing standards generally accepted in the United States of America; the standards applicable to financial audits contained in *Government Auditing Standards*, issued by the Comptroller General of the United States; and the audit requirements of Title 2 U.S. *Code of Federal Regulations* Part 200, *Uniform Administrative Requirements, Cost Principles, and Audit Requirements for Federal Awards* (Uniform Guidance). Those standards and the Uniform Guidance require that we plan and perform the audit to obtain reasonable assurance about whether noncompliance with the types of compliance requirements referred to above that could have a direct and material effect on a major federal program occurred. An audit includes examining, on a test basis, evidence about the School District's compliance with those requirements and performing such other procedures as we considered necessary in the circumstances.

We believe that our audit provides a reasonable basis for our opinion on compliance for each major federal program. However, our audit does not provide a legal determination of the School District's compliance.

Opinion on Each Major Federal Program

In our opinion, the School District complied, in all material respects, with the types of compliance requirements referred to above that could have a direct and material effect on each of its major federal programs for the year ended June 30, 2019.

Report on Internal Control over Compliance

Management of the School District is responsible for establishing and maintaining effective internal control over compliance with the types of compliance requirements referred to above. In planning and performing our audit of compliance, we considered the School District's internal control over compliance with the types of requirements that could have a direct and material effect on each major federal program to determine the auditing procedures that are appropriate in the circumstances for the purpose of expressing an opinion on compliance for each major federal program and to test and report on internal control over compliance in accordance with the Uniform Guidance, but not for the purpose of expressing an opinion on the effectiveness of internal control over compliance. Accordingly, we do not express an opinion on the effectiveness of the School District's internal control over compliance.

A deficiency in internal control over compliance exists when the design or operation of a control over compliance does not allow management or employees, in the normal course of performing their assigned functions, to prevent, or detect and correct, noncompliance with a type of compliance requirement of a federal program on a timely basis. A material weakness in internal control over compliance is a deficiency, or combination of deficiencies, in internal control over compliance, such that there is a reasonable possibility that material noncompliance with a type of compliance requirement of a federal program will not be prevented, or detected and corrected, on a timely basis. A significant deficiency in internal control over compliance is a deficiency, or a combination of deficiencies, in internal control over compliance with a type of compliance requirement of a federal program that is less severe than a material weakness in internal control over compliance, yet important enough to merit attention by those charged with governance.

Our consideration of internal control over compliance was for the limited purpose described in the first paragraph of this section and was not designed to identify all deficiencies in internal control over compliance that might be material weaknesses or significant deficiencies. We did not identify any deficiencies in internal control over compliance that we consider to be material weaknesses. However, material weaknesses may exist that have not been identified.

The purpose of this report on internal control over compliance is solely to describe the scope of our testing of internal control over compliance and the results of that testing based on the requirements of the Uniform Guidance. Accordingly, this report is not suitable for any other purpose.

Respectfully submitted,

They & Diff

Greg S. Griffin State Auditor

SECTION III

AUDITEE'S RESPONSE TO PRIOR YEAR FINDINGS AND QUESTIONED COSTS

OGLETHORPE COUNTY BOARD OF EDUCATION AUDITEE'S RESPONSE SUMMARY SCHEDULE OF PRIOR YEAR FINDINGS AND QUESTIONED COSTS YEAR ENDED JUNE 30, 2019

PRIOR YEAR FINANCIAL STATEMENT FINDINGS AND QUESTIONED COSTS

No matters were reported.

PRIOR YEAR FEDERAL AWARD FINDINGS AND QUESTIONED COSTS

No matters were reported.

SECTION IV FINDINGS AND QUESTIONED COSTS

OGLETHORPE COUNTY BOARD OF EDUCATION SCHEDULE OF FINDINGS AND QUESTIONED COSTS YEAR ENDED JUNE 30, 2019

SUMMARY OF AUDITOR'S RESULTS

Financial Statements

Type of auditor's report issued:

Governmental Activities; General Fund; Capital Projects Fund; Debt Service Fund; Aggregate Remaining Fund Information

Unmodified

Internal control over financial reporting:

Material weakness identified? Significant deficiency identified?

No None Reported

Noncompliance material to financial statements noted:

No

Federal Awards

Internal Control over major programs:

Material weakness identified?

No

Significant deficiency identified? None Reported

Type of auditor's report issued on compliance for major programs:

All major programs

Unmodified

Any audit findings disclosed that are required to be reported in

accordance with 2 CFR 200.516(a)?

No

Identification of major programs:

CFDA Numbers Name of Federal Program or Cluster

10.553, 10.555 **Child Nutrition Cluster**

Dollar threshold used to distinguish between Type A and Type B programs: \$750,000.00

Auditee qualified as low-risk auditee? No

FINANCIAL STATEMENT FINDINGS AND OUESTIONED COSTS

No matters were reported.

FEDERAL AWARD FINDINGS AND QUESTIONED COSTS

No matters were reported.